



For every child, Life in all its fullness; Our prayer for every heart, The will to make it so.

World Vision is a Christian, relief, development and advocacy organization working with children, families and communities to overcome poverty and injustice. Inspired by our Christian values, World Vision is dedicated to working with the world's most vulnerable people regardless of their religion, caste,

CONTENT

Message from the Board Chair | 06

Message from the National Director | 08

Report of the Directors for the Year ended 30 September 2019 | 10

Board of Directors | 12

Senior Leadership Team | 18

Our Work | 20

Structure and Governance | 22

Accountability and Transparency | 23

2019 At a Glance | 24

Our Presence | 25

Our Sectors | 26

Education | 28

Health & Nutrition | 34

Water, Sanitation & Hygiene | 40

Economic Development | 46

Child Protection | 52

Advocacy | 58

It takes a nation | 62

Emergency Response | 68

Special Initiatives | 78

Our Corporate Partners | 90

Our Fundraising Initiatives | 96

Vision Fund | 102

Sustainability Report | 106

Financial Review | 130

Financial Highlights | 157

Our Global Presence | 158

Corporate Information | 160





Scan to view the online report



For printed copy please call +94 | | 269 | 233



This Annual Report is also available on our website: https://www.wvi.org/srilanka

#SpreadLOVE

Love is patient and kind.

Love restores dignity.

Love does not dishonor others.

Love is not easily angered.

Love always includes.

Love conquers rebellion.

Love is not proud.

Love does not punish.

Love heals.

Love is not jealous.

Love conquers ingratitude.

Love is gentle.

Love helps growth.

Love makes sacrifices.

Love listens.

Love diffuses violence.

Love always protects.

Love always hopes and gives hope.

Love conquers enmity.

Love takes away all fear.

Love does not judge.

Love always perseveres.

Love always trusts.

Love gives time.

Love is an action.

Love is compassionate.

Love empowers.

Love shares.

Love does not keep a record of wrongs.

Love brings peace.





Message from the BOARD CHAIR

"The dedication of the field staff continues to amaze me. The bridges built between World Vision and the Government officials ensure the maximum benefit towards the communities."

In Matthew 18:2, Jesus calls a child and in verse 5 he says, "And whoever welcomes one such child in my name welcomes me." At World Vision Lanka, there were thousands of children who were made welcome through its ministry of caring for the most vulnerable!

As it is in any year, there were new challenges faced by World Vision Lanka. Thanks to the dedicated labour of World Vision Lanka staff led by Dr. Dhanan Senathirajah, another year can be celebrated with an annual report filled with activities and service towards the community.

The Board has generously contributed to several GIK (Gifts in Kind) projects. I continue to enjoy the friendship and unstinted support of my fellow directors. They add so much value in providing oversight with their wealth of experience and strong faith. We also have an excellent addition to the Board with the Regional Leader Cherian Thomas joining the Board. The direction of the Regional Governance Advisor, Joyce Fong is always valued. Being an observer of the peer review of India and being a committee member of the evaluation of World Vision China were several areas of contribution of Lanka to World Vision Lanka.

I continue to enjoy the authentic and bright smiles of the children whose lives we touch with our work. The dedication of the field staff continues to amaze me. The bridges built between World Vision and the Government officials ensure the maximum benefit towards the communities.

The presentations by the Senior Leadership
Team and the monthly report by the National
Director are heart-warming with so many
programs towards the vulnerable children.
Due to restructuring, there were several
extremely valuable personnel we had to let
go. The decision was never an easy one.
Whilst thanking them for their superlative
services, we also wish them the very best
and pray for God's continued guidance upon
them.

This report is not complete without thanking the family members of the staff of World Vision Lanka. They are so generous in supporting the staff to carry out their duties whilst maintaining a balance between work and family.

I wish the organization the very best and pray for God's guidance in maintaining our core values;

'We are Christian, We are committed to the poor, We value People, We are Stewards and We are Partners.'

To God be the Glory!





Message from the NATIONAL DIRECTOR

"We have been able to continue our work towards fulfilling our promise to bring fullness of life to the most vulnerable children in our land.

I get to see it for myself whenever I visit the communities in the areas we work."

It has been a bit of a challenging year for World Vision Lanka with many changes including the changes of our financial models. However, we have been able to continue our work towards fulfilling our promise to bring fullness of life to the most vulnerable children in our land.

I get to see it for myself whenever I visit the communities in the areas we work. Completed water projects now make water available at home for children and families who used to walk long distances to fetch water, sanitation facilities not just restoring their health and safety but also their dignity; children reach not only their literacy levels but gain age-appropriate skills and competencies; mothers smiling as the weight of their babies increase with their knowledge on nutrition and parents move from unstable livelihoods to sustainable ones.

As you go through the pages of this Annual Report, you will also be inspired as you read of what has been achieved last year.

Last year we exceeded our expectations in grant-funded projects, going up to 161% of our budgeted amount. We have also been able to reach out to many more corporates and individuals both here in Sri Lanka and overseas to partner for different projects that improve the wellbeing of children.

Sri Lanka is one of the pathfinder countries for ending violence against children and our 'It takes a nation to end violence against children' campaign has been working with parents, teachers and other duty bearers and agencies in ending physical and corporal punishment by introducing positive disciplining methods. World Vision will continue to work towards changing behaviours and mindsets until the whole nation is on board to end all forms of violence against children.

The year 2020 will see the transition of four of our long-term Area Development Programmes – Mannar in the North and Paddipolai, Kiran, and Navithanveli in the East. We have journeyed with the communitites in these areas for over 15 years and they are now well equipped, well networked and fully empowered to carry on their development journey forward.

As we conclude another year, we are thankful to God for His faithfulness, His guidance and grace. I want to thank our Board of Directors, our goodwill ambassadors and our staff for the commitment they have shown in bringing fullness of life to the most vulnerable children.

We acknowledge most sincerely, all our communities, stakeholders and partners, government authorities, sponsors, donors, the regional office, support offices and World Vision International for their continued support and encouragement.

We look forward to the coming year with a renewed commitment to bring fullness of life to the most vulnerable children.

Dhanan Senathirajah National Director

REPORT OF THE **DIRECTORS** FOR THE YEAR ENDED 30 SEPTEMBER 2019

The Directors take pleasure in reporting as follows:-

STATE OF AFFAIRS

The Company has received a total income of LKR 3,228,716,823/= During the year, of which LKR 2,706,501,953/= was received as remittances from World Vision International. Interest income and income from the sale of assets and other disposable items amounted to LKR 170,500,209/=. Expenses on projects carried out during the year totaled LKR 3,019,018,027/= and administration expenses amounted to LKR 231,433,197/=. Income Tax for the year amounts to LKR 1,252,988/= which results in net surplus after taxation of LKR 147,512,819/=.

ACCOUNTS

The Audited Accounts for the year ended 30 September 2019 and the Auditors' Report thereon are in the hands of the members.

DIVIDENDS

The Company does not pay any dividends to its members.

RESERVES

The surplus of income over expenditure for the year, after tax, amounting to LKR 169,247,221/= net of the actuarial gain of LKR 21,734,402/= is transferred to the accumulated fund of the Company and the balance carried forward.

DIRECTORS' INTERESTS

Some of the Directors of the Company are also Directors of the VisionFund Lanka Ltd to which funds were granted during the year for micro finance projects. The interests of Directors and related party transactions are given in Note 23 of the accounts. The Directors have no other interests either direct or indirect in any contract or proposed contract with the Company.

DIRECTORS

In terms of the Articles of Association of the Company, the Directors of the Company are appointed annually by World Vision International (USA) and such appointment is to be reported at the General Meeting.

AUDITORS

The Accounts for the year ended 30 September 2019 were audited by Ernst & Young, Chartered Accountants, and they have consented to continue in the office.

By order of the Board WORLD VISION LANKA

NATIONAL DIRECTOR Colombo

BOARD OF DIRECTORS



Chandimal Mendis

"The easiest thing that impresses me is the smile that is brought on the faces of children because of World Vision's work. We can put a name to it - Health, nutrition, education... but at the end of the day the beauty of it is that it brings a smile to these children. A smile of a child is so special that no words can explain the satisfaction you get by seeing that smile."

Chandimal Mendis is an Attomey-at-Law who has an Independent practice in the field of Civil Law. He holds a Master's Degree in Business Administration from the University of Wolverhampton UK. He has been a member of the Board of World Vision Lanka from 2013 and serves as the current Board Chair.



FeliciaAdhihetty

"The core values of World Vision attract me to be a cog in the wheel - We carry Jesus Christ in our hearts to the most vulnerable poor and, as His stewards, witness to His transformational love through action."

Felicia Adhihetty is the Founder and Managing Director of B-Connected (Pvt) Ltd., an event management company which also offers Human Resource services. Felicia is a Board Member of the Sri Lanka Association of Professional Conference, Exhibitions and Event Management (SLAPCEO), and is a member of the resourcetraining panel of the Sri Lanka Convention Bureau and the Sri Lanka Tourism Development Authority. Felicia joined the Board of World Vision Lanka in December 2014, and is the current Vice Chair of the Board.



Dr. Dhanan Senathirajah

"This is an organization that keeps a promise to the world's most vulnerable children.

Everyone who is part of the organisation is committed to working towards fulfilling this promise."

Dr. Dhanan Senathirajah is the National Director of World Vision Lanka. He is an Attorney At Law and Fellow of the Chartered Institute of Management Accountants, United Kingdom as well as a Chartered Global Management Accountant. He also possesses a doctorate in Missiology. He joined World Vision, after a career spanning 30 years of which 18 years were with the National Development Bank, where he was last Vice President - Finance and Planning. He has been closely associated with World Vision Lanka as a Goodwill Ambassador since 2011, and as a Board Member of VisionFund Lanka (the micro-finance arm of World Vision) since 2011 of which he is the current. Board Chair.

Brigadier (Retd) Rizvy Zacky

"What touches my heart is the organisation's relentless pursuit of the most vulnerable children, and the ever evolving process to ensure that the maximum benefit of all resources of World Vision is energised and activated to this end."

Brigadier Rizvy Zacky joined the Sri Lanka Army and was commissioned to a Rifle Regiment as a 2nd Lieutenant. He has held various appointments including Company Commander, Brigade Commander and Military Coordinating Officer for Batticaloa, Defense Attaché for Sri Lanka in Pakistan and Director Appointments at the Army Head Quarters.

In 2006, he joined the logistics and supply chain management in the private sector as a CEO / Director of three small and medium enterprises. He has served as a Board Member and as an Executive Secretary of the Board of Social Responsibility, Methodist Church Sri Lanka and is a Board Member of Back to the Bible Broadcast Sri Lanka. Rizvy joined the Board of World Vision Lanka in 2017.

BOARD OF DIRECTORS



Prof. AriaraneeGnanathasan

"I take great delight in working with World Vision as the organization shares the same interest I have in helping the vulnerable."

Prof. Ariaranee Gnanathasan is currently a professor of Medicine at the Department of Clinical Medicine in the University of Colombo. She is also a consultant physician and the present warden of the De Saram's Women's Medical Hostel in the University. She is actively involved in training, RITA Assessment and Appraisal & Evaluation of the MD Medicine Programme of the PGIM.

Professionally, Ariaranee has served as the Honorary Secretary for the Ceylon Medical Association, Ceylon College of Physicians and the Council of the National Stroke Association and the National Toxicology Society. Ariaranee joined the Board of World Vision Lanka in 2018.



Anusha Alles

"Serving as a Director of an organization that I so admire is one of the most valuable and rewarding decisions I have made. There are many things to like about World Vision - The challenge and responsibility of understanding how everything needs to work together for World Vision to accomplish its goals is invigorating. Above all, to contribute in a small way to how World Vision is carrying out God's work is an honour."

Anusha Alles heads the Corporate Social Responsibility and the Corporate Communications Division of Brandix Lanka Limited - Sri Lanka's largest apparel company. She holds an LLB in Law from the University of London and is a passionate supporter and an advocate of women's empowerment. Anusha joined the Board of World Vision Lanka in 2018.



Romesh Moraes

"A perfect fit to link me with the most vulnerable segments of our society".

Romesh Moraes has been an Executive Director since 1991 with Finlays Colombo PLC, Colombo and now retired, serves as a Senior Advisor at Finlays. He was also a member of the Tea Council of Sri Lanka. He is currently a visiting Lecturer at the National Institute of Plantations Management and the Sri Lanka Export Development Board. He is a Chartered Marketer of the Chartered Institute of Marketing – UK. Romesh has been a Goodwill Ambassador of World Vision Lanka since 2013 and joined the Board of Directors in 2018.



Rajan Asirwatham

"World Vision is an organization that goes beyond the call of duty and service in uplifting the communities."

Rajan Asirwatham was the Senior Partner and Country Head of KPMG Sri Lanka – formerly Ford Rhodes Thornton & Co – for well over four decades, from 1961 to 2008. Under his leadership, KPMG diversified into numerous other services apart from accounting and auditing. Rajan is a Fellow Member of the Institute of Chartered Accountants of Sri Lanka, and the first chairman of Faculty of Taxation, a position he held for over 10 years.

Rajan has been the Chairman of the Bank of Ceylon and continues to be a director of a number of companies listed on the Colombo Stock Exchange. Rajan has been a Goodwill Ambassador of World Vision Lanka since 2016 and joined the Board of World Vision Lanka in 2018.

BOARD OF DIRECTORS



Dr. Roshan Rajadurai "WVL is an organization that goes beyond the call of duty and service in uplifting the

beneficiaries"

Dr. Roshan Rajadurai is the Chairman of The Planters' Association of Ceylon. He is also the Managing Director of Horana Plantations PLC, Talawakelle Tea Estates PLC and Kelani Valley Plantations PLC. He is a Member of Institute of Certified Professional Managers, Institute of Management of Sri Lanka, The National Institute of Plantation Management and The Tea Council of Sri Lanka and is on the board of 10 other companies. Roshan previously was Chief Executive Officer & Director at Kahawatte Plantations Plc and Director of the Sri Lanka Tea Board.

He received an MBA and an undergraduate degree from Post Graduate Institute of Agriculture. He has been a Goodwill Ambassador of World Vision Lanka since 2013 and joined the Board of World Vision Lanka in 2019.



Chandula Abeywickrema

"The fabric of the organization truly demonstrates the commitment 'love your neighbour as yourself in word and deed"

Chandula Abeywickrema was the Deputy General Manager of Hatton National Bank (HNB) for several years. He is the Co-Founder of ATH PAVURA the first ever TV reality show for Social Entrepreneurs and Impact Investors in Sri Lanka currently telecasting on the largest national TV network. He is also the Founder and Chairman of Lanka Impact Investing Network (Private) Ltd (LIIN), a network of impact investors, with the purpose of investing in existing and emerging social enterprises, promoting entrepreneurship across Sri Lanka. He joined the Board of World Vision Lanka in 2019.



Cherian Thomas

"I am impressed by the quality of my peers on the Board, their commitment to World Vision Lanka and the promotion of greater child wellbeing and their ability to open doors and create opportunities for the organization."

Cherian Thomas World Vision's current Regional Leader for the South Asia and Pacific Region. Prior to this position he served as the National Director of World Vision India. Cherian has over 33 years of experience in diverse fields such as infrastructure, banking, project finance, policy advocacy, capacity building, programme support, advisory services for government clients and community engagement programmes. He last served as the CEO of IDFC Foundation, where he worked for almost 18 years. He has worked with major organizations such as Tata Industries Limited, ICICI Limited, SCICI Limited and Citibank in the areas of corporate finance, project finance and banking.

He holds a Bachelor's Degree in Mechanical Engineering (Honors) and Masters in Management Studies in Finance from the University of Mumbai, India.



Dr. Dhanan Senathirajah National Director

"World Vision is a ministry of love. Everyone who joins this organization, no matter what capacity they serve in, becomes a part of this ministry. Through this we get to see God at work among the most vulnerable bringing transformation and fullness of life."

Dr. Dhanan Senathirajah has been closely associated with World Vision Lanka as a Goodwill Ambassador since 2011. He joined World Vision Lanka as the National Director in 2016.



Sutharsan Clarance Director - Marketing & Engagement

"World Vision looks out of the most vulnerable and for those who usually get left behind. You can't work in this organization if your heart doesn't break with the things that break God's heart. Each of us are called to feel the pain of the most vulnerable and bring them hope."

Clarence Sutharsan has completed 30 years with World Vision Lanka and has served in a variety of roles in both Transformational Development and in emergency responses. He has extensive experience in managing grantfunded projects and has also worked in several emergency responses outside Sri Lanka.



Sithmini Perera Director - Strategy and Evidence

"With World Vision I have had the opportunity to get one step closer to God's plan on earth, through the children and communities we serve. I will continue to serve till my heart stops breaking at the sight of broken and neglected children. It has been such a blessing to be a part of their journey of transformation."

Sithmini Perea has been with World Vision Lanka for the past 16 years and has served in the roles of Director Marketing and Communications, Strategy Management, Board Governance and Enterprise Risk Management, before she took on the role as Director Strategy and Evidence.



Lindsey Ruffolo Director - International Resource Development & Management

"What I love about working for World Vision is witnessing our staff in action in the field - their commitment to working alongside the most vulnerable families as they transform their lives."

Lindsey Ruffolo has been with World Vision for the past 12 years providing leadership to teams in Grants Acquisition Management. Prior to joining World Vision Lanka She has served in the World Vision offices in Nepal and New Zealand.



Thusitha Perera Director - People & Culture

"It is a career of joy. At World Vision, I see God's work is done through ordinary people like us, its employees. It is also an amazing experience to feel that I am working for a global NGO that serves the world's most vulnerable children and communities."

Thusitha Perera joined World Vision Lanka in 2006 and served in the Department of People & Culture until 2015. He rejoined the organization as Senior Manager -People & Culture in October 2018.



Shiron Perera Director - Field Operations

"What I love best about World Vision is that everything we do is participatory. Even the most vulnerable in the community – be it children, people with disability, women or anyone else who is not usually included – get the opportunity to contribute and be a part of their development process."

Shiron Perera has been with World Vision since 2001 and has spent majority of his time working directly with communities and providing leadership to field staff in implementing long-term development programmes before he took up his new role as Director Field Operations.



Xavier Fernando Director - Finance & Support Services

"Wherever in the World. World Vision has just one focus - wellbeing of children especially the most vulnerable and everything we do is to achieve that. Our work gives us this amazing opportunity to partner with and work alongside the most vulnerable and see God's love in action."

Xavier Fernando first joined World Vision Lanka in 2008 as Director Finance and then moved onto support World Vision's Global Centre as the Finance Process Owner of Global Shared Services from 2014 to 2018. He rejoined World Vision Lanka in 2020 as Director Finance & Support Services.

OUR WORK

OUR PROMISE

for Vulnerable Children

At World Vision, we want to bring extreme poverty to an end and ensure every child has the opportunity to enjoy fullness of life.

For this.

We focus on the **most** vulnerable. We empower communities to envision, plan and implement, monitor and evaluate, and redesign their own development programmes.

We intentionally focus on the most crucial needs of the community and work with them to address the root causes. But it doesn't stop there. We don't just help a community get the things they need, we train them so they know how to best care for and grow these new resources so they will continue to have them for years to come.

intentionally with those who share our goals governments, corporates, donors, sponsors and **COD** individuals, so that we can collaborate and advocate for broader impact 0 We raise the right funds from the right donors for the right programmes in the right places so that there is room for high quality, sustainable funding In all this, we live out our faith and calling with boldness and humility in harmony

with those of other

faiths and none.

We partner more

In times of disaster, we bring life-saving support and stay with the community through the rebuilding. We also increase their resilience in possible disaster situations.

Children are the best indicator

of a community's social health.

sheltered, schooled, protected,

valued, and loved, a community

communities to protect their

children and support their

When children are fed,

thrives. We empower

development.

Advocacy is also an essential element of our work. We empower communities to identify and address challenges in the policies, systems, structures, practices and attitudes that hinder their children's development.

When the community has grown healthier, safer and more self-sustaining, we transition out and move on to the next community in need. By now the community is a better place for children to live and grow and they're more equipped to handle emergencies and can even turn around and help their neighbours.

*Unity and trust *Looking outward *Timely truth telling with love *Wise stewardship



- We are bound together in interdependence through a common mission statement and shared core values.
- We abide by common policies and standards through signing the World Vision International Covenant of Partnership. We apply these policies and standards in accordance with our local context.
- We have a voice in the Partnership no matter our size.
- While being a member of the Partnership, we are also a distinct legal entity governed by a local Board.
- Our Board of Directors provide overall strategic direction and ensure risk is effectively managed.
- Our internal accountability is managed through a range of audit, review and quality assurance processes at the country and programme levels.
- Each office undergoes three major internal reviews once every five years. The reviews include both a selfassessment by the office and an independent assessment by a small team from across World Vision.
- A Peer Review assesses the governance of local offices and the effectiveness and alignment of local Boards and Advisory Councils.
- A Programme Capability Review ensures there is sufficient programming capability to achieve our strategic objectives, and that a good relationship between implementing offices and fundraising offices exist.
- Operational and Finance Audits are carried out by an internal audit team. Operational audit focuses on areas around sponsorship funding. Finance audit focuses on adherence to policy/procedure.

During the last year World Vision Lanka conducted operational and finance audit and programme capability reviews and acceptable or satisfactory ratings have been received for each of them.

We hold ourselves accountable to the individual donors and partner organisations who support our work and also those we seek to engage such as the government, public and private sector partners. We hold ourselves accountable to the World Vision partner offices and NGO peers we work together with.

Without the trust of our stakeholders we cannot fulfill

demonstrate that we are worthy of this trust. Without accountability our efforts to alleviate poverty and

our Mission. By holding ourselves "accountable", we

address injustice are less likely to be realized.

Aid agencies are often viewed as the ones making decisions in community development because they hold more power through the funding they bring in.

Therefore, our primary accountability is to the children and communities we serve. We provide them with timely information about our projects and implement these with their consultation and participation.

We also have feedback mechanisms to collect feedback and complaints from the community through formal feedback systems, suggestion boxes and provide them awareness on their right to complain and feedback. We also keep them informed of the steps taken on their feedback.

Reporting period

In compiling this Report World Vision Lanka has made an intentional effort to move towards greater accountability and transparency. This Annual Report covers our activities and performance for the period 1 October 2018 to 30 September 2019, in alignment with World Vision International's financial year.

The information included in the report has been determined through consultation with World Vision Lanka staff and reviewed by the Senior Management. The report has been prepared in accordance with the Sri Lanka Statement of Recommended Practice for Not-for-Profit Organisations issued by the Institute of Chartered Accountants of Sri Lanka and informed by the Global Reporting Initiative's reporting guidelines and NGO Sector Supplement.



Accountability and Transparency

Structure and

Governance

2019 AT A GLANCE













Employees







Beneficiaries



36,163 Children 9,090 Adults



18,079 Children 11.807 Adults



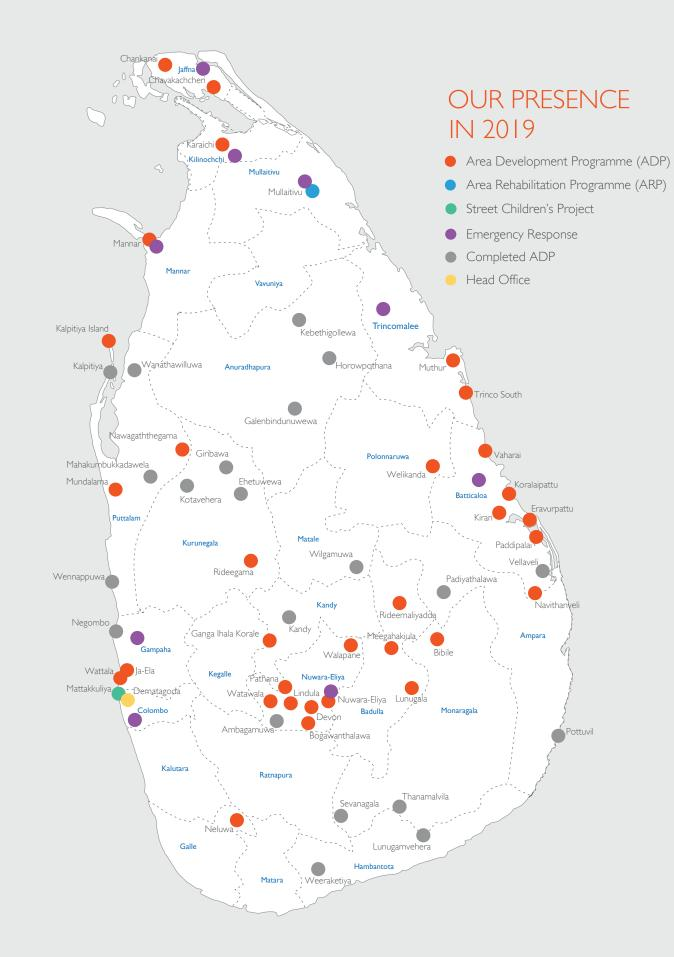
49,848 Children 31,079 Adults



13,772 Children 17,975 Adults




91,124 Children 131,600 Adults



EDUCATION



We want to see children
"Educated for Life" — from
birth all the way through and
beyond adolescence.





HEALTH & NUTRITION



Good health is the foundation of a child's life. That is why we focus on children's health and nutrition from the time they are in their mother's womb.

WATER, SANITATION & HYGIENE



Safe drinking water, improved sanitation, and good hygiene not only solve many health issues, but they also restore dignity to human beings.



ECONOMIC DEVELOPMENT



We believe that when parents have a stable income, they are able to provide well for their children.

CHILD PROTECTION & PARTICIPATION



We believe that every child should be provided with a safe environment for growth and the opportunity to participate in making decisions that impact their lives.









FDUCATION

Age-Appropriate Competency Development

World Vision's aspiration for all children is for them to be "Educated for Life" — from birth all the way through and beyond adolescence. We believe education plays an important role in breaking the cycle of poverty and helps children reach their full potential. When they have access to education, children read and write; are able to make good judgments, can protect themselves, manage emotions and communicate ideas well.

We work with children aged 3-10 years to achieve age-appropriate competencies through the educational structures. We also focus on helping them become life-long learners and be equipped with essential life skills.

Through our project models, we also empower parents and caregivers to help build enabling environments for children's education and become more intentionally involved in their holistic development and learning in school and at home.



Our **Project Models...**



Learning Roots

Learning Roots supports parents and caregivers, who are children's first educators in learning in supporting the development of their early childhood. The earliest years of a child's life are a window of opportunity to support the emergence of literacy, numeracy and life skills that will form the foundation for a lifetime of learning and fulfilment.

Parents and preschool teachers are provided with awareness and training on supporting social and emotional development of their young children. The preschools are also supported to maintain minimum standards to help children become school-ready.



Unlock Literacy

Unlock Literacy focuses on helping children who are in grades 3 to 5 (ages 8 – 10) who struggle to read and comprehend by improving five core skills of reading acquisition: letter knowledge, sounding out words, reading fluency, vocabulary, and comprehension. Identified children are enrolled in fun out-of-school reading clubs managed by trained volunteers. Reading clubs are designed to develop the holistic personality of the child.

Parents and community are also mobilized in building a conducive environment for literacy improvement of children.

This project model covers all children in the area and supports holistic personality development.

This year...



60

Early Childhood Development Centres were established or rehabilitated

762

students benefitted from Green Harmony Schools project

3,000+

children in 70 preschools enjoyed improved environments

4,689

most vulnerable students were provided with school supplies



284

teachers were trained to support students with special needs

485

teachers were trained in learner-centred pedagogical approaches

450

children received career guidance

2,268

children participated in life skills development activities



2,030

parents and caregivers were trained in literacy support

74

reading camps (or clubs) were established

12

village/school libraries were renovated

3,701

parents, caregivers and community members received capacity building related to developing enabling learning environments for children

For this, we partnered with...



Government authorities

Provincial Ministry of Education |
Divisional Secretariat | Department
of Zonal Education | ECCD
Authority/Bureau | Early Childhood
Development Unit-DS Office | Early
Childhood Education Development
Authority | Medical Officers of
Health | Schools | Preschools



Private Partners

Berendina



School Development Societies | Preschool Development Societies | Community-Based Organisations and Societies

We impacted



17,668 boys



18,495 girls



9,090 adults

We contributed to...





4.1.1 Proportion of children and young people: (a) in grades 2/3; (b) at the end of primary; and (c) at the end of lower secondary achieving at least a minimum proficiency level in (i) reading and (ii) mathematics, by sex

From our total budget, We spent...

We worked in...

Kalpitiya | Nawagaththegama | Kiran |
Mundalama | Vaharai | Trinco South |
Kandy | Nuwara Eliya | Ambagamuwa |
Bibile | Chankanai | Karaichchi |
Lunugala | Mannar | Meegahakiula |
Mullaitivu | Muthur | Navithanveli |
Rideegama | Welikanda

We celebrate...

- Children enjoying a child-friendly environment at preschool and school.
- Vibrant Reading camps with Literacy volunteers supporting the children to develop their skills.
- Teachers trained and practising child-friendly teaching curriculums.
- The Long Waiting Policy was approved to streamline early childhood care and development
- Working with the National Education Commission and other prominent organizations to develop the "National Preschool Policy" to ensure the usage of one standard curriculum in all preschools across the country.



Kelliewatte Tamil Vidyalayam had low attendance and no new admissions. It was also called a 'forest school'.

That is when World Vision introduced child-friendly classrooms. The classrooms were renovated to ensure space, ventilation, and light according to required standards. Every classroom has learning corners for different subjects, where the students will be able to obtain more information.

"In 2017, after 12 years in our school's history, a student received 164 marks in the grade 5 scholarship examination. Today the pass rate also has increased to 84%," beams Peter Roy Gabriel, the principal of Kelliewatte Tamil Vidyalayam.

Today, it is a model school visited even by officials from other education zones. World Vision has planned to construct 14 child-friendly classrooms in the central province alone.







HEALTH & NUTRITION

Good health is the foundation of a child's life. That is why we focus on children's health and nutrition from the time they are in their mother's womb. The first 1,000 days (from conception to age two) determines the course of a child's life. The right food and nutrients in this critical period are essential for good brain function, muscle and organ growth, and a strong immune system.

We focus on community-based nutrition interventions for both mothers and children, helping them to become aware of locally available nutritional food and learn new ways to prepare them.

We not only equip mothers with essential knowledge related health and nutrition of their children but also build a sustainable support network and ensure access to essential health services.



Our Project Models...



Positive Deviance/Hearth (PD/Hearth)

Positive Deviance/Hearth (PD/Hearth) is a community-based rehabilitation and behaviour change intervention for families with underweight children under 5 years. It engages mothers and children and promotes positive behaviour and nutrition practices in feeding, caring, health and hygiene. The 'Hearth' or home is the location for the nutrition education and rehabilitation sessions.



Early Childhood Nurturing Care

Early Childhood Nurturing Care is a parenting programme focusing on the first 3 years of life. It helps build knowledge, skills and resilience-promoting techniques to improve parenting practices at the household level by the caregivers. Using an integrated approach, it helps parents/caregivers understand the interrelatedness of health, nutrition, protection, development and family well-being. It also provides caregivers with planning and self-care strategies, so they can better fulfil their roles as first teachers and first protectors.

Our **Approaches...**

Promoting appropriate infant and young child feeding practices

Infant and Young Child Feeding practices including breastfeeding and complimentary feeding are promoted at household level in collaboration with the Medical Officers of Health, Mother Support Groups and volunteers. Strengthening and Collaboration with Mother Support Groups

Strengthening and Collaboration with Mother Support Groups to promote health and nutrition practices, ensure the delivery of essential health services and provide support to Public Health Officers.

Networking with Government Health Services

Networking with Government Health Services ensures the delivery of essential primary health care services to mothers and children through capacity building and infrastructure development.

This year...



4,074

parents and caregivers with 0-23 month old children and pregnant women received nutrition awareness and education

3,123

pregnant women participated in nutrition and Early Childhood Development promotion programmes

12,790

parents/caregivers with children under five, received Early Childhood Care and Development awareness

17,180

children benefitted through health and nutrition awareness programmes



2,532

preschool children benefitted through nutrition programmes.

728

families with nutritionally vulnerable children received additional support to improve their well-being

1,771

undernourished children benefitted through Positive Deviance/Hearth programmes

101

Mother Support Groups collaborated in addressing nutrition-related issues in their communities



18

health facilities were renovated to help access essential health services

World Vision Lanka | Annual Report 2019 Annual Report 2019

For this,

we partnered with...



Government authorities

Ministry of Health Nutrition and Indigenous Medicine | District Secretariats | Divisional Secretariats | Provincial and Regional Director of Health Services | Medical Officers of Health | Medical Faculty of the University of Kelaniya



Berendina | Scaling Up Nutrition Civil Society Alliance | Estate Management | Child Development Centres (crèches)



Mother Support Groups | Preschools

We contribute to...



2.1.1 Prevalence of undernourishment

2.2.1 Prevalence of stunting



2.2.2 Prevalence of malnutrition (weight for height >+2 or <-2 standard deviation from the median of the WHO Child Growth Standards) among children under 5 years of age, by type (wasting and overweight)

We impacted



8,878 boys



9,201 girls



11,807 adults

From our total budget, We **spent...**



145,311,522

We worked in...

Ambagamuwa | Rideegama | Trinco South | Koralaipattu | Chankanai | Karaichchi | Kalpitiya | Kiran | Eravurpattu | Navithanveli | Paddipalai | Mannar

We celebrate...

- Working with Mother Support Groups and contributing to increase active participation of mothers for nutrition programmes.
- Initiated Early Childhood Care programmes targeting cognitive development growth and nutrition. Mothers and caregivers actively participated in them.
- School-aged children and adolescent/youth were targeted for nutrition and nutritionsensitive topics



If Nadeeshan (6) is not chasing after Dora, he is sitting with her and drawing her picture. He makes sure he includes her in every picture — even if he draws the sky.

Nadeeshan has no clue how Dora has contributed to his wellbeing. He was severely underweight when he was small and World Vision provided the family with chicks so that when they start laying eggs, Nadeeshan could eat at least one egg per day.

Today, his weight has picked up and he is an active little boy. The eggs have also provided the family an alternative stable income. By selling eggs his father managed to even start his own little garage.

World Vision Lanka | Annual Report 2019 Annual Report 2019







WATER, SANITATION & HYGIENE

Safe drinking water, improved sanitation, and good hygiene not only solve many health issues, they also restore dignity to human beings. Improved water and sanitation facilities increase school attendance especially among girls and reduce protection issues for children and women.

We develop the most appropriate safe water source for each community we work in. We help the community take ownership and train in the maintenance of water points so that water continues to flow long after our work concludes. We establish water management committees to repair, maintain and operate water points. These committees collect small fees to pay for repairs as needed.

Our sanitation and hygiene interventions focus on promoting lasting behaviour change. Instead of simply building sanitation facilities ourselves, we use a participatory, community-driven approach that motivates beneficiaries to build and maintain their toilets. Hygiene education encourages community members to improve their hygiene habits.



Our **Project Models...**



Integrated WASH

Integrated WASH composite project model focuses on integrating WASH to all other sectors. It focuses on improving school WASH, community WASH, bring about behaviour change, capacity building of Water Consumer Societies and addressing WASH issues in urban communities.



Water Safety Planning

Water Safety Planning focuses on protection and management of water resources.



Solid Waste Management

Solid Waste Management includes renovation/replacing of proper drainage systems



Shelter improvement for hygiene purposes

Shelter improvement for hygiene purposes focuses on renovation/ rebuilding of homes to support improve hygienic conditions of the children and their families.

This year...



3, 132 households

50 schools

6 health facilities

received access to safe drinking water

54

Water Consumer Societies received capacity building

7,083

persons received awareness on safe water care and household-level water treatment techniques



1,692 households

92 schools and pre-schools

6 community health facilities

received access to improved sanitation facilities



1,462 households

38 schools

received handwashing facilities

7,491

persons participated in community hygiene promotion programmes

112

partners and staff were trained on hygiene education and promotion

4,918

students participated in hygiene behaviour change programmes

For this,

we partnered with...



Government authorities

Ministry of Health | Ministry of Education and Provincial Education | Department of National Community Water Supply | National Water Supply and Drainage Board | Regional Director of Health Services | District Secretariats | Assistant Commissioner of Local Government | Local Authorities | Universities | Zonal Education Department



Private Partners

Estate Management | Agarapathana Plantations | Horana Plantations | Maskeliya Plantations | Kotagala Plantations | Hatton Plantations | Berendina | HSBC | Sevanatha Urban Resource Centre



Community-Based Organisations | Water Consumer Societies | School Development Committees | Youth groups

We

contribute to...





6.1.1 Proportion of population using safely managed drinking water services

We impacted



24,436 boys



25,412 girls



31,079 adults

From our total budget, We **spent...**



We worked in...

Bibile | Lunugala | Wattala | Ja-Ela | Rideegama | Neluwa | Nuwara Eliya | Ambagamuwa | Welikanda | Kandy | Rideemaliyadda | Meegahakiula | Kalpitiya | Navithanveli | Paddipalai | Vaharai | Chankanai | Mannar | Mullaitivu



Pavani is 4 years old and loves to splash in the water. They didn't have water at home and her mother constantly watched her to make sure Pavani didn't go anywhere close to the bucket of water she just fetched for cooking. The water source was one kilometer away.

But it was not fun when she had to take a wash in the evening. Her mother waited for their father to take them to the well and sometimes it was past 10:30 pm and Pavani did a sleep walk all the way.

But now with a new water project, 155 families like them, from Rideegama, have water at home. Pavani is so fascinated and thrilled that almost every hour she asks her mother if she could open the tap and have a splash.







ECONOMIC DEVELOPMENT

Livelihood and Enterprise Development

Livelihood and Enterprise Development is key in helping communities walk out of poverty. When parents have a stable income, they are able to provide well for their children. We believe that every household should be food-secure and equipped to support the well-being of their children.

World Vision Lanka | Annual Report 2019 | 47 46 World Vision Lanka | Annual Report 2019



Project Models...



Building Secure Livelihoods

Building Secure Livelihoods Project Model helps families with dependent children living on insecure and unstable livelihoods. Through a three to five-year programme, we help them build secure and resilient livelihoods, so that parents and caregivers have a stable income to continue providing for their children.

Our Approaches...

Business Facilitation Approach

Business Facilitation Approach helps individuals with no regular employment livelihoods through a community-based business council.



Local Value Chain Development

Local Value Chain Development Project Model helps vulnerable producer groups to analyse markets, gain information, build relationships, and act collectively to strengthen their livelihoods.



Savings for Transformation

Savings for Transformation Project Model facilitates savings and credit in a small-scale and sustainable way. This project model instils hope and enables community members to plan ahead, cope with household emergencies, develop their livelihoods and invest in the health and education of their children.

This year...



3,171

households were supported with livelihood development

5,732

persons were provided with business training

4,324

families were provided with technical training

1,351

households were supported with infrastructure to improve local value chain



622

farmers were supported for diversification of crops and livestock rearing

169

Community-Based Organisations were trained on integrating disaster risk reduction plan into livelihood development of their communities.

99

producer groups were trained in livelihood resilience during a disaster

2,755

households received increased capacity in disaster-resilient livelihoods.



3,924

producer group members and business owners were helped to adopt new technology in their businesses

2.786

new persons were enrolled in savings clubs.

to develop their

Livelihood Related DRR Approach

> Livelihood Related DRR Approach improves livelihood resilience among the communities and makes them disasterready.

For this,

we partnered with...



authorities

Department of Agriculture | Department of Agrarian Development | Department of Animal Production and Health | Industrial Development Board | Department of Fisheries and Aguatic Resources Development | National Aquaculture Development Authority | Tea Research Institute | Divisional Secretariat | Department of Minor Export Agriculture | Vocational Training Authority | Tea Small Holdings Development Authority | Mahaweli Authority | Rubber Development Department | Vidatha Resource Centre | Samurdhi Bank | Department of Irrigation | Ocean University of Sri Lanka | National Apprentice and Industrial Training Authority | Palmyrah Development Board | National Youth Services Council | Disaster Management Centre | Ministry of Industry and Commerce



Sampath Bank | MILCO | Allianz Insurance | Sri Lanka Insurance | Amana Takaful | Mahima Plant Nursery | ACTED | Berendina | PODIE Institution | Estate Managements | Alliance Finance | SIYB Association Sri Lanka



Community members | Farmer Societies | Fisheries Societies | Producer Groups | Mother Support Groups | Youth | Rural Fisheries Organization | Disabled People's Organisation

We impacted



11,799 men



6,176 women



13,772 children



We

contribute to...





1.2.1 Proportion
of population
living below
the national
poverty line,
by sex and
age

We worked in...

Rideegama | Kalpitiya |
Nawagaththegama | Mundalama
| Muthur | Vaharai | Koralaipattu
| Trinco South | Chankanai |
Chavakachcheri | Karaichchi |
Meegahakiula | Rideemaliyadda
| Bibile | Lunugala | Kandy |
Kiran | Mullaitivu | Navithanveli |
Paddipalai

We celebrate...

- Over 80 local and national level partnerships established with public and private sectors for technical support and training on business management and business enabling environment.
- The establishment of a Local Resource Pool (LRP) for Business Facilitation
- The introduction of a simplified and cost-effective Business Facilitation module and Entrepreneur Manual for Business Idea Generation Workshop and Business Planning Workshops.



World Vision was getting on her nerves. The organisation didn't seem to understand the word 'disability'. First time Jesumalar explained that she couldn't do anything because she is 'disabled', the organisation still came for her. She wore a big bandage - they brought a vehicle to help her travel. She gave in, went with them and escaped through the back door of the training programme.

But World Vision has an annoying habit of not giving up. So she learnt to engage in a livelihood, have a stable income, improve savings habits and the economic standard of her family.

Today she is a trainer in mushroom cultivation and products and encourages people with disability in her area to start new livelihoods.







CHILD PROTECTION & PARTICIPATION

We believe that every child should be provided with a safe environment for growth and the opportunity to participate in making decisions that impact their lives. We focus on activities that empower girls and boys to become aware of their rights and responsibilities and to protect themselves and one another through life skills and resilience, youth leadership, and child participation.

Through child societies, we provide them with a safe platform and space to explore their talents, discuss issues that affect them and create solutions. We also help them participate in decision making in their communities.

We influence social change. We strengthen families and caregivers to be the first line of protection and care for children by growing social support networks, linking them to economic and social assistance, and equipping them with positive parenting skills.

During disasters, we provide Child Friendly Spaces to provide a safe place for children while providing psychosocial support to help their lives return to normalcy.



Our **Project Models...**



Child Protection Advocacy

This is one of our main models that work around the five key elements of child protection – advocating for the improvement and correct implementation of laws and policies related to child protection; ensuring improved service coordination; accountability; supporting the formation of circle of care for children and improving space for child-participation in decision making.



Life Skills Programme

Life Skills Programme focuses on working with children to develop the 10 psychosocial competencies as defined by the World Health Organisation (WHO). The two-year programme focuses on the most vulnerable children and supports in improving their ability to deal effectively with the demands and challenges of everyday life. Psychosocial competencies enable the individual to maintain a state of mental well-being and to positively adapt to the situations they encounter, while interacting with others and with their culture and environment in a constructive way.



Children And Youth (CAY) Led Project

Children And Youth (CAY) Led Project helps children and young persons research on topics that impact them and find sustainable solutions. Under the Child Society mechanism the relevant subcommittees will then carry out these Solution Projects designed by these children and youth.



Child Protection Awareness raising, training and development of trainers

Child Protection Awareness raising, training and development of trainers focus on empowering parents and community members as the first line of defence for children. They are also trained as trainers to share this knowledge among others in the community.

This year...



1,562

child groups completed micro-projects that they innovated to provide solutions for an identified problem in their community.

33,631

children participated in Child Societies

15,410

children with vulnerabilities were directly supported



7,130 | 3,540

children adults
were provided
awareness on child
rights

1,468

children between 12 – 18 years were provided life skills training



292

parents were engaged in peer-to-peer support groups

203

active Village Child Development Committees

We

contribute to...



16.2.1 Proportion of children aged 1-17 years who experienced any physical punishment and/or psychological aggression by caregivers in the past month

For this, we partnered with...



Government authorities

The Ministry of Women and Child Affairs | Child Rights Promoting Officers | Department of Probation and Child Care Services | Zonal Education Offices | Schools | Teachers | Divisional Secretariat | Department of Samurdhi | Provincial and Divisional Education Offices | Medical Officers of Health | Sri Lanka Transport Board | Sri Lanka Police



Village Child Development Committees | Parents | Community Care Groups | Community Volunteers | Rural Development Societies | Faith-Based Institutions and Societies | Child Societies | Community-Based Organizations | Youth Groups

We impacted 44,305 46,819 girls 131,600 adults

We worked in...

Mundalama | Nawagaththegama | Kalpitiya | Rideemaliyadda | Bibile | Lunugala | Meegahakiula | Neluwa | Ja-Ela | Muthur | Vaharai | Koralaipattu | Welikanda | Chavakachcheri Wattala







Advocacy is also an essential element of our work. We empower communities to identify and address challenges in the policies, systems, structures, practices and attitudes that hinder their children's development.

By addressing the systemic contributors and causes of poverty, World Vision's advocacy work ensures that community transformation is sustainable and scalable.

We advocate with authority and confidence, using evidence rooted in our relationships with the poor at the community level. Our efforts are intended to amplify the voices of the unheard, and whenever possible, we let the community speak for themselves.

We want to change the way the world works for children and create lasting, sustainable impact. We believe all children should be valued, listened to, included and nurtured within peaceful, reconciled and equal families, communities and societies. This year, all our Area Programmes were trained on local level advocacy.

We work for justice for children through advocacy and global campaigns. Through our current global campaign, It takes a world to end

ADVOCACY

violence against children, we are catalysing a global movement of people committed to keeping children safe from all forms of harm and violence.

Citizen Voice and Action (CVA)

CVA is an area World Vision capitalised in the year 2019.

CVA is an evidence-based, social accountability model that operationalises and strengthens relationships of direct accountability among citizens, policymakers and service providers. It tackles the root causes of poverty, vulnerability, marginalisation, exclusion, inequality and poor governance.

Through CVA, governments are held accountable for service delivery against the existing government's standards while citizens are also given the opportunity to generate indicators that describe what makes a good service. Once they have generated these indicators and agreed by the government, they rate the performance of services against them.

During 2019, 12 Area Development Programmes were trained in CVA application. Where there are government service gaps, empowered CVA groups were able to advocate for the addressing of these gaps. The communities were able to advocate for health and nutrition service gaps and education related service gaps.

Advocating for Right to Information (RTI)

Access to information is a constitutional right of the people of Sri Lanka. Citizens have the ability to use the Right to Information (RTI) Act to seek information from public authorities on the services they are entitled to and the progress of complaints, have their grievances redressed quickly without any need for paying bribes, and to hold public institutions accountable. Therefore, the Right to Information Act ensures the public,

- I. Access to information
- 2. Responsibility of state institutions to publish information
- 3. Responsibility to release information

In the past year, World Vision assisted the establishment of an RTI Hub in Nuwara Eliya, and four Area Programmes were trained on RTI Act.

More than 100 RTI requests were flagged and 20 service gaps were addressed through the RTI process.

Under the Open Government Partnership (OGP), World Vision Lanka relentlessly assisted the communities to use the RTI Act for their betterment. It has not only become a mechanism for the communities to access information but also work as a lobbying platform to increase the efficient involvement of the state.

Realising the SDG's

Our technical programmes are designed to address the Sustainable Development Goal (SDG) prioritized areas. Further, we educate communities on the importance of SDGs and on how they should advocate the duty bearers to address the SDG related issues in their areas.

A child who experiences

KINDNESS

will spread

LOVE

as an adult





EVAC Campaign

Summary

In 2017, Sri Lanka was chosen to be one of the twelve 'pathfinder countries' to end violence against children. The Government of Sri Lanka took the lead to put an end to all forms of violence against children including abuse, neglect and exploitation by 2030.

Almost every child in Sri Lanka sees or experiences some form of violence on a daily basis. A study by the National Child Protection Authority in Sri Lanka on disciplinary methods practised in schools revealed 80.4% of students experience corporal punishment at least once a term and witness it almost every day.

This year, the campaign was focused on creating awareness on the harmful effects of these traditional punishment methods on the development of a child, and introducing alternative methods of positive disciplining.

Project Models...

Celebrating Families work with families to help them come into an awareness of connections and disconnections in relationships within the family towards ending violence against children.

Strengthening Community-Based Child Protection Mechanisms

focus on capacity building and empowerment of Village Child Development Committees (VCDCs). Through this they are able to identify child protection related vulnerabilities in their communities better and develop solutions to be carried out by the government and the community.

Introducing Alternative Non-Violent Disciplinary Methods

focuses on assisting adults especially parents and teachers to adopts positive disciplinary methods that support the development of a child instead of the traditional and harmful disciplinary methods.

Ending Online Sexual Violence is

in progress to building an app to report online sexual violence against children following the National Research.

Channels of Hope brings different faith leaders to end violence against children.



It takes parents and teachers to end violence against children

Violence against children is embedded into the cultural fabric of our country. Most of the cultural literature support the notion children in Sri Lanka were disciplined by way of corporal punishment. Majority of Sri Lankans think that hitting the child is one of the best parenting and teaching skills. Parents do not know any better than spanking, humiliating, screaming at and slapping their children, when they want to discipline them. This myth is prevalent among teachers as well.

Hence, corporal punishment has become a generational issue that has been inherited in the communities.

World Vision Lanka conducted awareness and training programmes for both parents and teachers on positive disciplining methods.



It takes children to end violence against children

Not only adults but even children believe they need to be hit to build them into better people.

While working towards attitude and behaviour change among adults, we also created awareness among children as to how no form of violence against them can be justified. They are also introduced to the golden rules on how to protect themselves and how to report on abuse.

Children's Clubs were strengthened through Children And Youth (CAY)-led project model, ensuring the meaningful participation of children in activities related to ending physical and sexual violence against them that are prevalent in their communities.

Having identified and by prioritizing the issues in accordance with high prevalence and harmfulness, children came up with means and measures to eradicate them. Child-led microprojects were designed and implemented accordingly to bring about change.



It takes a village to end violence against children

Establishment and strengthening of the Village Child Development Committee (VCDC) mechanism provided a profound communitygenerated platform where citizens can raise their voice to end physical and sexual violence against children. In Sri Lanka, VCDC mechanism is compulsory as per the national guideline and circular issued by the Department of Probation and Child Care Services. This mechanism lays greater emphasis on the social accountability of the villagers on child development and protection. In each Divisional Secretariat Division, a Child Rights Promotion Officer is appointed to implement and monitor the VCDCs.

Through the VCDCs, we have conducted a thorough survey on vulnerabilities, which is called 'vulnerability mapping'. This will allow the communities to identify the most vulnerable children and their profiles, in the hardest-hit places.



#SpreadLove

Multiple suicide bomb attacks that took place on Easter Sunday morning in several locations in the country created a wave of fear and distrust among different ethnic groups resulting in actions of violence and hatred. In order to diffuse these tensions, #SpreadLove social media campaign was started, encouraging the public to end violence and spread love.

Messaging was also developed addressing students, teachers and parents to support them as the schools began to reopen after the tragic incidents on Easter Sunday. The messaging was highly appreciated and the Ministry of Education included in the new School Safelty Guidelines that was being distributed to all the schools around the country.



Platform of Love

Sri Lanka Railway joined hands with us to end violence against children through a joint sticker campaign. Trains travelling to different parts of the country now carries sticker messages

encouraging parents to carry love even as they return from a stressful day of work. Another sticker helps them understand the cycle of love – a child who experiences love will spread kindness as an adult.

Campaign **Impact...**

1,861,119

impressions on digital media

8,000

people reached through mass mobilization

4,847

parents trained in positive disciplining methods

300

teachers implementing positive classroom discipline

2,555

community members trained to respond to child protection (CP) related incidents

4,120

community members reached through awareness-raising sessions and access to CP information

6,579

children and youth participated in initiatives that support ending violence against children

1,114

Children and Youth groups engaged in the EVAC campaign

300

teachers implement positive discipline in their classrooms

1,579

parents and teachers demonstrate increased knowledge of positive disciplining

250

Child Rights and Protection Officers under the Department of Probation and Child Care Services are now actively practising positive discipline methods while introducing these to parents in their areas

88

focus groups 2,100
households
participate in
community
conversations
to measure
the prevalence
of violence
against children

We

partnered with...



Government authorities

The Ministry of Women and Child Affairs | Child Rights Promoting Officers | Department of Probation and Child Care Services | Zonal Education Offices | Schools | Teachers | Divisional Secretariats | Department of Samurdhi | Provincial and Divisional Education Offices | Medical Officers of Health | Sri Lanka Transport Board | Sri Lanka Police | Sri Lanka Railways



Community

Village Child Development
Committees | Parents | Children
| Community Care Groups |
Community Volunteers | Rural
Development Societies | FaithBased Institutions and Societies |
Child Societies | Community-Based
Organizations | Youth



Private Partners

Child Fund | Save the Children | LEADS | UNICEF | MAS Holdings





Our first response is providing life-saving emergency aid



and then we stay for the long term to help families recover and rebuild.



Our response is always coordinated in partnership with the government Disaster Management units, local authorities, the affected community and other NGO and INGOs.



Before a disaster strikes, we are prepared and prepositioned not only with relief goods but also with skilled staff.



Our National Disaster Management Team is well-trained and is ever ready to be deployed. Depending on the severity of the disaster we also have a Global Rapid Response Team who are able to be deployed for support.



HUMANITARIAN & **EMERGENCY AFFIARS**

For the past 42 years we've been in Sri Lanka, we've responded to almost every disaster that the country has experienced.



Within the first 24 hours

after a disaster, we assess the severity and the immediate needs of the affected community.



Within the next 72 hours.

our pre-positioned relief supplies are loaded up, transported, and distributed according to their immediate needs.



For the first week,

we continuously distribute emergency aid and relief to families affected by the disaster.



Over the following month,

we work to help families stabilize by providing assistance with temporary shelter, water, sanitation and hygiene, child protection activities, healthcare, and economic opportunities.

Children are the most vulnerable victims of any disaster. Therefore, their protection and wellbeing becomes priority for us. World Vision sets up Child Friendly Spaces in the Safe Camps to provide a safe space for children to gather, enjoy activities and regain a sense of normalcy. The spaces are managed by staff trained in Child Protection.



During the next phase we

help disaster survivours transit from relief to recovery and rebuilding. This phase involves permanent housing, clean water, access to education, and re-established livelihoods. We also focus on building disaster-resilient communities and disaster risk reduction.

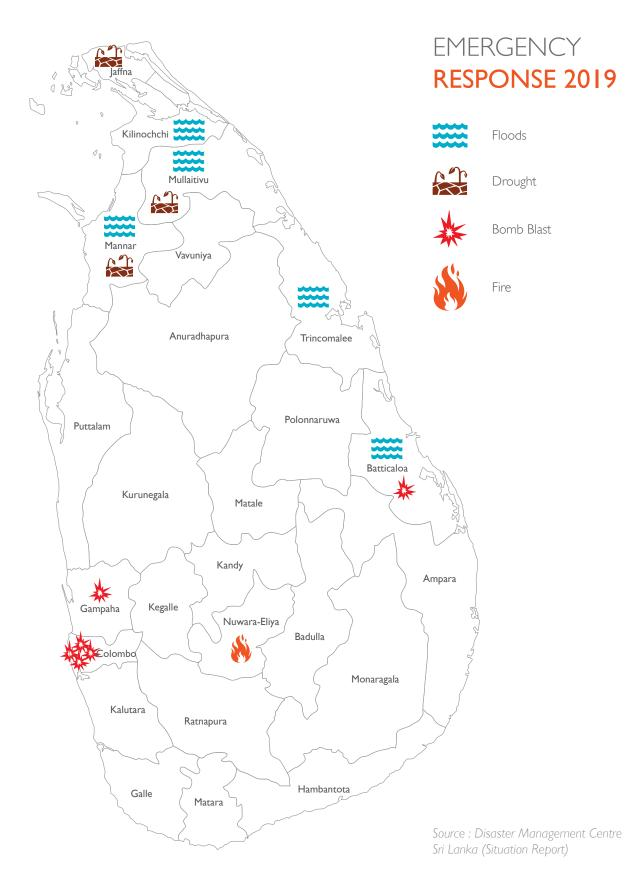


Suranjika (39) was already going through a crisis when the drought started to intensify in her area. She had lost her baby and her health was in a critical condition.

After two months in the hospital when Suranjika returned to her four children at home, World Vision had already registered the family in the Last Mile Mobile System (LMMS). LMMS is a cash-based method to provide relief to people in an emergency.

Part of the cash she received, she utilised to cover her medical expenses. The rest she used to buy seedlings and gardening equipment to continue with her home garden. Soon she recovered her health as well as her income.

The cash-based programme has a number of advantages. Above all, it offers dignity to those going through a most vulnerable situation.





Adverse North East Monsoon (November 2018 - January 2019)

Following the North East Monsoon, Sri Lanka experienced floods in the Northern and Eastern parts of the Island.



START Fund (UK) | World Vision US | World Vision Australia | World Vision Hong Kong



Trincomalee | Batticaloa | Mullaitivu | Mannar | Kilinochchi



Save the Children in Sri Lanka | OXFAM in Sri Lanka | Medical Office of Health | Divisional Secretariat | Pradeshiya Sabha

OUR **RESPONSE**



25

schools in affected areas benefitted through School Safety Progammes in partnership with Save the Children



264

families received hygiene awareness and promotion



1,780

mosquito nets distributed



350

children in 31 preschools provided with nutritional meals



2,000

tarpaulins distributed



896

families supported with dry



200

families received support for debris clearing and livelihood recovery through Cash-for-Work



Water quality testing done for schools to ensure clean drinking water



240 water filters distributed



59

pregnant/lactating mothers and infants supported with essential



24 wells renovated/cleaned



1,402 students provided with learning kits



1,084

families supported through culvert clearing and cleaning



127 families received livelihood training



Village level disaster management committees received capacity building



259 killed



Over **500** injured



Katuwapitiya | Kochchikade | Batticaloa



Multiple bomb attacks (April 21, 2019)

On Easter Sunday (April 21) multiple explosions carried out by suicide bombers associated with the ISIS took place in three churches and three hotels. The churches that came under attack are St. Anthony's Church, Kochchikade, Colombo, St. Sebastian's Church, Katuwapitiya (37 km from Colombo) and Zion Church in Batticaloa (East Sri Lanka). The blasts took place during the Easter Sunday Mass. Explosions also took place at the Shangri-La Hotel, Cinnamon Grand Hotel and Kingsbury Hotel.

OUR RESPONSE



Psychosocial First Aid, art, drama and dance therapy provided to 4,600 individuals including school children and their parents



Financial assistance provided for long-term medical needs of 10 individuals



LEADS | Sri Lanka UNITES | Zonal Education Office Negombo



Drought Response (August - October 2019)



682,300 individuals were affected



193,338 families were affected



START Fund



|affna | Mannar | Mullaitivu



Medical Office of Health | Divisional Secretariat | Save the Children in Sri Lanka | OXFAM in Sri lanka | ACTED | Pradeshiya Sabha

OUR **RESPONSE**



1,800 Water Filters



2,000 Water Buckets (IOL)



Water Tanks (1000L)



1,050 dignity kits



Chlorine barrels (35% HTH), were distributed



Hygiene promotion awareness sessions were conducted



wells were repaired



tube wells were repaired



37,466 Individuals reached through this project

74 | World Vision Lanka | Annual Report 2019 World Vision Lanka | Annual Report 2019 | 75



Fire Response in Nuwara Eliya

Old line-houses in Nuwara Eliya and surrounding areas have a higher tendency to catch fire. Several incidents were reported in the World Vision Lanka working areas.



Kotagala Plantations PLC | Maskeliya Plantations PLC | Agarapathana Plantations | Kelani Valley Plantations PLC | Hatton Plantations PLC

OUR RESPONSE



80

households provided with Non-Food Relief Items (NFRI)



40

households provided with Hygiene Packs



133

households provided with blankets



64

households provided with mosquito nets



42

households provided with ierry cans



227

households provided with tarpauline



17

households provided with plastic mats

Making a community disaster-ready

Resilience helps a community to grow through disasters and readiness helps them know what to do before and during an unavoidable disaster.

We lay great emphasis on disaster risk reduction and empowering children and communities to be disaster-ready while building their resilience. Working closely with the Government's Disaster Management units in our Programme areas we ensure effective disaster management structures and plans are in place and that children and communities are prepared.

World Vision also supports the implementation of the

Comprehensive School Safety Initiative of the Ministry of Education through awareness programmes of the initiative in our working areas.



Almost all our economic development programmes especially in the agriculture sector have a special focus on disaster resilience. From home gardens to cultivation methods, ensure food secure homes during disasters and quick recovery of livelihoods.

Through Child Centered Disaster Risk Reduction (CCDRR) we empower children and communities to be active participants in the disaster mitigation activities in their communities. The project also empowers government officers to support children.



UNICEF



Ratnapura | Galle | Kalutara | Badulla



Department of Probation and Childcare Services | Child Rights Promotion Officers (District and Divisional Secretariat levels) | Child Fund in Sri Lanka

World Vision Lanka | Annual Report 2019 Vorld Vision Lanka | Annual Report 2019





Inclusive Livelihood (iLIVE) Project focuses on the most vulnerable individuals – people with disability, women heading households and those living in extreme poverty. They are often the last to be considered for employment. The Project

helps not only in empowering them with stable income generation activities, but also be included in their communities. iLIVE works in areas where the vulnerability is highest.



4,066 individuals



Department of Foreign Affairs and Trade (DFAT) Australia Co-applicant: World Vision Australia



Value for women Christian Blind Mission PRUMUNDO Disabled People's Organizations Department of Social Service Department of Agriculture National Enterprise Development Authority Industrial Development Board Board of Investment Integrated Farmer Society



Verugal | Muthur | Seruvila | Kiran | Vaharai | Karaichchi | Kandawalai | Manthai East



Puwanalojini,

"Through community

Today I see parents of

children with disability

sending their children to

school. Earlier they were

hidden away."

"The best change I see that the Project has done in the community is improving inclusion of vulnerable groups. People in my community now always find ways to include those that are left out."





Kaushala, Kiran



"Those days, my family used to lock me up in a room when they went out because I'm blind.

employment to others

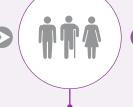
Sivajothy, Today I run a business Kiran and am able to provide as well."

"Earlier, Banks would not provide loans and we were considered without disability. But today, service providers come and meet us at our homes and people think we are 'more-able' even than them in our businesses."



Jayarasa,

First, the project focuses on orientation and sensitization of the community including the vulnerable groups towards project goals.



Then it works with Disabled People's Organizations, volunteers and facilitators to improve the equalization of the opportunities and social inclusion.



Next, using a series of tools and methods, community conversations are facilitated helping them understand social and cultural norms that stall their development process. The conversations focus on identifying common solutions and supporting community members to take action towards these solutions using community resources.



By now, the community has begun a journey of transformation. A series of tools and methods are used to facilitate more equitable decision-making within the household and support for partners in improving household well-being. It enables men and women to reflect and to build collective support for making positive, healthy changes in their lives.



Meanwhile producer groups are formed and supported with institutional and technical capacity, making linkages to financial institutions and other related service providers.



are wellnetworked with different type of stakeholders such as the government authorities, Civil Society Organizations, Disabled People's Organizations and is able to continue the project on their interventions. own.

By now they

'unable', by those



The Bringing the community on Board project was launched with the aim of strengthening the role of Civil Society Organizations (CSOs) in increasing the economic resilience of their communities. Even though CSOs have traditionally been involved in socio-economic development, majority of the organizations in the rural communities lacked resources and the capacity to expand and strengthen their roles in the communities.

The Project concluded this year has introduced and improved sustainable and stable livelihoods in the communities.

To watch the success of the project, click on the links below.

STITCHed

https://www.youtube.com/watch?v=aXJJxBkOwUk

Kandeketiya Dairy Farmers

https://www.youtube.com/watch?v=iPzdDGZ0XEA

Story of a tank

https://www.youtube.com/watch?v=toz|IVAugi4

Muthubanda's Story

https://www.youtube.com/watch?v=juGBYmUnwXI

Girl at the shot

https://youtu.be/fuFBpt2nSkl



7 3

162 dairy farmers empowered7 dairy societies established39 small businesses developed

2,000 agriculture farmers supported



European Union



Janathakshan



Department of Agrarian Development | Provincial Council | Department of Agriculture | Divisional Secretariat | Local government authorities | Farmer associations | Dairy associations | Village Development Societies | Women's Group



Meegahakiula | Kandaketiya | Ridimaliyadde



Building Sustainable Future Together

The war uprooted many families in the North and the East and destroyed their homes and assets. Many of those who returned to their lands after the war had to start from scratch and livelihood and housing were the biggest needs.

Homes not Houses Project was implemented to help returnee families have access to affordable and appropriate housing solutions while also providing them with a livelihood.

While identified individuals are provided with training in eco-friendly brick making to build houses, they are also supported in rebuilding their homes with technical input every step of the way. The families are also given training in land usage and allocation of available resources.

The community is sensitized on equality, inclusion and receives training in financial literacy, disaster resilience, village haphazard mapping and identifying safe locations.



2,455 families



European Union



Habitat for Humanity



Department of Agriculture |
Department of Agrarian Development
| National Housing Authority | National
Apprentice and Industrial Training
Authority (NAITA) | Vocational Training
Authority | Pradhasiya Shaba | Central
Environmental Authority | Geological
Survey and Mines Bureau (GSMB) |
Community



Killinochchi | Mullaitivu | Batticaloa



The FRIENDS Project was initiated in 2001 to uplift the lives and the wellbeing of children living on the streets. We have been serving to assist such children through two residential programmes and one Drop-in Centre. However, at present, the two residential facility projects have been phased out while the Drop-in Centre continues to assist children who are either from the streets or are prone to fall into street life.

The Drop-in Centre is open 5 days a week excluding the weekend. Children arrive at the center after school (roughly around 2.30 pm) and are provided lunch, tuition, homework assistance, skill building activities etc. During the holidays the center is open from 8.30 am - 5.00 pm. The project was launched to help the children whose parents cannot afford care for their children while away for work.



33 children



World Vision Hong Kong



Department of Probation and Child Care | National Child Protection Authority | Municipal Council | Divisional secretariat



Colombo



Dairy Development Project focuses on increasing quality of milk production and the productivity of small-scale dairy farmers. The Project builds capacity through technical trainings, business training and increasing knowledge in milk handling and cattle management. Producer groups are established and providing with infrastructure and cooling facilities. Milk-based industries in the area also receive training.

The availability of cooling facilities improve the evening milk collection and reduce the spoiling of milk through minimize the time between milking and pick up by MILCO from the collection points. With the improving and stabilizing of the income, farmers are introduced to financial institutions with loan facilities and insurance for cattle.

Savings groups are also established to improve the savings habits among the dairy farmers. The farmers are also part of the District level Dairy farmer Federation which is a legal entity.



600 dairy farmers



The German Federal Ministry for Economic Cooperation and Development (BMZ) | World Vision Germany



MILCO | Department of Agriculture | Community-Based Organisations | Government banks | Mahaweli Authority of Sri Lanka | Pelwatte Diary Industries Pvt Ltd



Mullaitivu | Chankanai | Trinco South | Eravurpattu | Welikanda | Kiran



Promoting Farming Enterprises in Diary Production (PROFEED) Project is jointly implemented with VisionFund Lanka - the microfinance arm of World Vision Lanka – and promotes sustainable dairy farming practices.

Farmers are trained in market-oriented dairy farming, entrepreneurship, business development, financial management and legal formalities as well as technical dairy management expertise. Since this project helps farmers build linkages with microfinance schemes farmers are given new opportunities to expand their businesses.

The Project also helps establish producer groups and ensures the smooth functioning of Farmer-Managed Milk Societies. The producer groups work together to increase their efficiency, quality of the milk and milk volume. As a result, they have switched from using plastic bottles to milk cans to carry milk. They have even insured their cattle with SANASA Insurance.

Farmers say that they are able to educate their children and possess more investing and purchasing power.



350 dairy farmers



World Vision Taiwan | World Vision Singapore



MILCO | Department of Animal Production and Health | VisionFund Lanka



Lunugala | Rideemaliyadda | Trinco South



Livestock Initiative for Transformation

The LIFT Project introduces an additional source of income to the poorest of the poor families in order to strengthen and stabilise their household income. While building their capacities to sustain a steady livelihood, the Project provides the families with technical and financial skills trainings and livestock, and links them with available markets and services.



515 families



World Vision USA



Department of Animal Production and Health (DAPH) | Veterinary office | MILCO | Dairy Farmers Association | Divisional Secretariat | Agrarian Services Department | Forest Department | Department of Agriculture | National Aquaculture Development Authority (NAQDA) | Animal Husbandry Training School - Nikaweratiya



Mundalama | Kalpitiya



Natural farming is a farming practice that imitates the way of nature and builds a stronger relationship between the farmer, the nature and the soil. It brings the soil and environment back to its original form where nature works for the production. This is the most sustainable way to farm.

Here are the principles that the farmers have to follow - no tilling, no weeding, no pesticide and no fertilizer. Instead, natural farming uses a wide range of strategies to develop and maintain biological diversity and replenish soil fertility. It even differs from organic agriculture.

Batticaloa District was once considered as the area that was rich in resources, however, following the war the area failed to yield the same agricultural benefits for the community. When the project was first launched in Vaharai, the community was using conventional and harmful methods of farming with very little knowledge and skills to efficiently utilize natural resources.



2,064 families



Korea International Cooperation Agency (KOICA)



Department of Agriculture |
Department of Irrigation | Veterinary
Department | Janathakshan |
Municipal Council | Divisional
Secretariat | MJF Charitable
Foundation (Dilmah) | District
Secretariat | Oxfam



Batticaloa | Koralaipattu North | Vaharai | Valaichchenai

During the first phase of the project





Thorough awareness and training on natural farming was provided to the selected farmers.



To be selected, a farmer had to

- have an active home garden
- agree to engage 100% in natural farming
- own at least 1/4th acre of farm land



Priority was given to womanheaded households and larger families with children since the project had a strong focus in improving food security and the living standards of vulnerable families.

The second phase





Was initiated to scale up the natural farming practices and to link the farmers with markets.





The project has not only improved food security and nutritional levels of the families, but also given them a stable income. With the big success of the first two phases, the Natural Farming Project enters the third phase this year.

Indrani and her family resettled in Vaharai after the war. Trying to rebuild their lives, she tried working in different places. The last place she worked in was a cultivation plot in Puttalam in harsh conditions and harsher treatment. She decided to return home hoping to start her own cultivation.

Once home, she was approached by World Vision to be a part of the Natural Farming Project. With the Project she turned ½ acre of land over to nature to farm.

"When I started with a small pump in my home garden, I did not think of cultivating this much," Indrani says. She has a variety of crops that she rotates in cultivating. Her cultivation can with stand disaster and makes her home food-secure.

The produce from her garden is sold at Bridge market,
Batticaloa and several other outlets. With her earnings she has also started an alternate income generation producing coconut oil.





OUR CORPORATE PARTNERS

We work with companies of all sizes who share our passion to help children flourish. We create partnership solutions that align with company goals and missions in unique, impactful ways.

Together, we work to help communities develop the perfect recipe for sustainable success.

Corporations can support our lifechanging work by supporting our programming in one or more of our areas of focus.



John Keells Foundation

John Keells has been partnering with World Vison Lanka since 2013 for their Village Adoption Programme to improve life for children and their families.

This year...

100 fishermen benefitted through a new fisheries community centre in Mullaitivu

230 persons received training

50 students affected by floods received learning kits

An impact assessment was completed in Iranapalai and Pudumathalan villages.

In-depth assessments were completed on peace building and conflict sensitivity, access to water and education needs in Nithulemada and Senarathwela in Kandy District.

Since 2013...

3,000 people including fishermen, farmers, women, youth and school children were impacted

students benefitted through exam seminars for Grade 5 and Advanced Level

youth received career guidance support

farmers benefitted from a programme to connect them to potential markets

An assessment on Women's Societies in Nethulamada – Kandy completed.

Completed an assessment on other potential field crops in Moraweva.





Mullaitivu | Morawewa | Verugal



HSBC

HSBC has been partnering with World Vision Lanka since 2014

This year...

A project was launched to increase the financial capability and employability of vulnerable communities. It will continue until 2022 and will benefit 1,500 individuals including unemployed youth, unemployed women and O/L, A/L Students.



Mundalama | Walapane | Koralaipattu | Chavakachcheri

HSBC Global Service Centre (GSC)

Two families received two new houses in Neluwa as part of the Outbound Training for Senior Managers.

Since 2015...

2015 - 2016

1,515 families received clean water and another 2,300 families received livelihood support in Poonahari, Kilinochchi in partnership with Brandix. (2015 - 2016)

2015

Provided relief goods for families affected by the Meeriyabedda landslide.

Constructed and renovated sanitation facilities for 2 schools in Rideegama with 150 HSBC staff volunteering for labour work.

2016

Provided relief goods for those affected by the landslide disaster in Aranayake.

2015 – 2018 (Phase I of Neluwa WASH Project)

970 families received access to clean drinking water

206 families and 10 schools received water and sanitation facilities.

HSBC staff volunteered 3,000 hours to support the construction work of this Project.

2018 - Ongoing HSBC Global Service Centre (GSC)

843 more families and 3,000 students from 4 more schools will benefit through the expansion of the Neluwa WASH project.

10 new water consumer societies established to help monitor and manage the facilities.

107 sanitation facilities built for families.

686 staff volunteered 10,000 hours to support the project.



Ford Motors

Ford has been partnering with World Vision Lanka since 2016

This year...

40 families in Kalpitiya received water through a shallow wells project and a solar pumped well pilot project

One pre-school in Nawagaththegama refurbished

Since 2016...

- families received access to clean drinking water in Vaharai
- 70 families in Welikanda and Kalpitiya benefitted from waterrelated projects
- families in Welikanda benefitted from Rain Water Harvesting system

Other partners





The Girl Guides of Methodist College, Colombo 3

supported in providing water connections for six houses in Neluwa. In addition to the funding, 25 students and 2 teachers from the school took part in a volunteer activity.





Rotaract Club of Colombo Mid Town

supported a preschool nutrition programme in two preschools in Ja-Ela, where 70 mothers were capacitated on preparation of nutritious meals.





Solar Empowerment Initiative Inc.

gifted solar lanterns and solar energy kits to over 1,000 children and families in Kiran, Kalpitiya and Delft.





Love never gives up

OUR FUNDRAISING INITIATIVES



I had promised to come play with her and was finally keeping my promise almost a year later when I was able to visit the Uchchimunai Island in Kalpitiya again.

"So what shall we play?" she asked me as I sat down on the mat. We were right just outside her little house which also looked like a playhouse itself.

"I don't have toys," she said,
"But I can bring my cousin's if
you promise to pack it all back
just as it was," she said.

Uchchimunai Island is home to a fishing community. Leave out toy shops, the place doesn't have

any shops. Not even a dispensary.

Ammu vanishes in to a neighbouring house. When she returned, she was cupping something in her little hands, wrapped in an old handkerchief. She placed it between us and began to carefully untie the knot.

Inside the hanky were a piece of wire, a tiny red toy man, tom pieces of a colourful little card, a battery, and other small mechanical items discarded from boats.

"We can play shop if you like," she said arranging the pieces in a neat row, "We collected these things from the beach."

#GiftLove Toys December 2018

Gift Love Campaign was the result of a conversation between a World Vision staff and eight-year-old Ammu from Uchchimunai Island, Kalpitiya. Children in Ammu's community hardly had toys and World Vision invited staff and others to donate toys for these children.

With the generosity of staff, their families, friends and well-wishers, Santa visited Ammu's community on Christmas Eve to distribute the gifts. Each child received four storybooks and at least three toys suitable for their age group.





#GiftLove to children living in prison

December, 2018



A parallel #GiftLove fundraiser was in place, in collaboration with The English Cake Company to provide essential items to children who live in the Welikada prison with their mothers.

The English Cake Company donated 50% of the sale of every cupcake and muffin sold in November and December 2018 while World Vision Lanka matched the funds raised.

Through the money raised, we were able to purchase and donate essential items such as pillows, mattresses, beds sheets, electric water boiler, water filter, baby clothes and toys.





Following the success of the #GiftLove campaign, a pop-up sale, Gift to Remember, was organised to raise funds for those affected by the floods in the North. The floods had affected more than 120,000 people in the Mullaitivu and Kilinochchi Districts.

Fifteen small/home-based vendors participated in this sale held at The Bayleaf. All the vendors donated a percentage of the sales on the day. In addition to this, private donors too donated for the cause.

The money raised through this campaign was used to support two of the most vulnerable families affected by the floods to rebuild their lost livelihoods.



#GiftKnowledge

September, 2019



Even though Sri Lanka has one of the best literacy rates in South Asia, some schools in the impoverished area have not had access to good reading material. To play a part to rectify this, World Vision Lanka launched the #GiftKnowledge campaign, in view of the International Literacy Day (September 8), to support 35 school libraries across six Provinces in Sri Lanka.

Through social media, personal requests, and the official radio partner, TNL NOW, public were

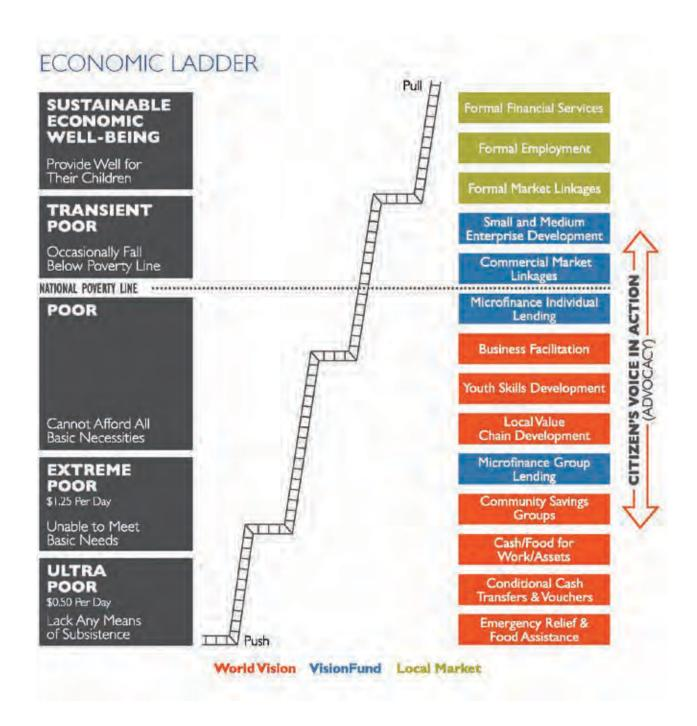
invited to donate books, preferably in Sinhala or Tamil languages, suitable for primary school students (Grades 1 to 5).

The response from the public was overwhelming and some donors made repeated donations of books to help us achieve our target.

We collected 3,780 new books worth of over LKR 800,000, as well as 430 used books. The books were distributed to the school libraries in December 2019.







VisionFund is the microfinance arm of World Vision. World Vision's development programmes place an intentional focus on helping the poorest of the poor and the destitute graduate up the economic ladder. Once they graduate out of extreme poverty, VisionFund services are available

to them, while World Vision continues to support

By providing small loans and other financial services, VisionFund helps them turn their ideas into small businesses and build sustainable enterprises to support the well-being of their families.

This year...



said their children 26% now have clean drinking water



said that their children now have access to improved sanitation



of clients said they were more able to cover health costs of their children.



said they were able to provide additional clothing and all for their children



said they were able to better support the education of their children



said they are more 25% able to provide sufficient food



said they have improved housing



10% Youth learning opportunities

| 04 | World Vision Lanka | Annual Report 2019 World Vision Lanka | Annual Report 2019 | | 05



Our Commitment to **Sustainability**

We include a special section on Sustainability Reporting in our Annual Reports to improve our accountability and transparency to our stakeholders about the work that we do in all our programmes across the country. We have been reporting on sustainability since 2012.

Sustainability and poverty alleviation are inexorably linked. Our work is based on the principle of sustainable development. As described, sustainable development is development that meets the needs of the present without compromising the ability of future generations to meet their own needs.

We seek to meet the needs of the present through development and relief programmes that address requirements such as education, health and nutrition, clean water and sanitation, agriculture and economic development and preparation for natural disasters. All of our work on alleviating poverty contributes to the Sustainability Development Goals.

We focus on children and their communities to ensure that future generations can meet their own needs. Our programmes are designed to assist transformation to restore and enable life with dignity, justice, peace, and hope through empowering children to be agents of change; fostering mutually beneficial relationships; interdependent and empowered communities; and systems and structures that contribute to reducing poverty.

We aim to face challenges to sustainability, including food insecurity, climate change, the decreasing availability of resources - such as water and energy, weak governance, economic insecurity and the displacement of people. Our programmes are designed to support changes that are economically, environmentally and socially sustainable.

Sustainability Report

GLOBAL REPORTING INITIATIVE NGO SECTOR SUPPLEMENT COMPLIANCE TABLE – 2019

One of the objectives of the GRI reporting framework is to allow users to compare performance across different organisations. The Table aims to provide a reference to the Standard Disclosures which users of the reporting framework are familiar with.

This Table has been prepared using the G4 reporting framework of the Global Reporting Initiative (GRI)and the NGO Sector Supplement (globalreporting.org) and reports on G4-I - I9, G4-24 - 58 and specific Standard Disclosures for the NGO sector.

Reporting level and category: In Accordance – Core.

G4-4 Primary activities and how they All our work is focused on our Child Well Being (CWB) relate to the organization's mission Aspirations that are aimed at providing a better life for and primary strategic goals (e.g., on children. We work though our key sectors of education, poverty reduction, environment, health and nutrition, water and sanitation, economic human rights, etc.). development and child protection and emergency response. (All programmes contribute to the SDGs Pages 28-56) G4-5 Location of organization's Corporate Information Page 160. headquarters G4-6 Number of countries where the Global Presence map organization operates, and names http://www.wvi.org/map/where-we-work of countries with either major operations or that are specifically Number of countries - 99 relevant to the sustainability issues Number of staff – 37.000 covered in the report World Vision has two main operations – Humanitarian and Emergency Affairs and Transformational Development. All countries with Transformational Development cover sustainability issues.

GENERAL STANDARD DISCLOSURES FOR THE NGO SECTOR

Pages 06 - 09.

reviewed every year.

unless otherwise specified

Reference (page references to WVL Annual Review 2019

Messages from the Board Chair and the National Director

We are guided by our Strategy Review document which is

Third party evaluations prior, mid and post of Programme is

Our key impacts have been through our main sectors of education, health and nutrition, water and sanitation, child

protection and economic development Pages 26-55.

Annual budgets are prepared based on identified

opportunities and new funding streams.

part of the Programme model Page 157.

Special Initiatives Pages 79-89.

Emergency response Pages 69-77.

Corporate Information Page 160.

World Vision Lanka's 2019 Annual Report is available at: http://www.worldvision.lk

World Vision Lanka | Annual Report 2019 | 109

Profile

G4-1

G4-2

Disclosure

Strategy and analysis

Organizational profile

G4-3

Description

sustainability.

and opportunities.

Statement from the most senior

to the organization and the

Name of the organization

decision-maker of the organization

about the relevance of sustainability

organization's strategy for addressing

Description of key impacts, risks,

Profile Disclosure	Description	Reference (page references to WVL Annual Review 2019 unless otherwise specified
G4-7	Nature of ownership and legal form	Corporate Information page 160.
G4-8	Target audience and affected stakeholders.	Our target audience is the vulnerable children and the community they live in.
		Accountability page 23
		Our presence (no of districts and beneficiaries) Page 25.
G4-9	Scale of the reporting organization	FY19 had an annual spend of 18.1 million USD
		Financial activities, balance sheet, key stats Pages 132-157
G4-10	Total workforce by employment type, gender, employment contract and region	473 Staff
G4-11	Percentage of employees covered by collective bargaining agreements	Not Applicable
G4-12	Describe the organization's supply chain (incl. product or service providers,	Procurement process and sourcing is automated and has a transparent evaluation committee.
	engaged suppliers in total number, type, and	As per the new procurement upgrade, we have 32 main categories:
	location, payments made to suppliers)	Agriculture: Farm (Equipment and Supplies) & Livestock, Clothing & Shoes, Communications and Communication Equipment, Construction, Construction Material and Repairs, Consultancy, school supplies and equipment, Employee Training, Capacity Development, Food, Health, Drugs & Medical (Equipment and Supplies), Household, Shelter, Relief Supplies, IT Hardware, Office Supplies and Stationery
		Office Equipment and Fumiture, Office Expense: Utilities, Security & Janitorial Services, Power Generation, Publishing, Printed Material & Advertising, Software, Transportation & Warehousing, Hotel/Lodging and Venue, Catering Services, Events, Seminar & Conference, Dues and Membership Subscriptions, Travel Services, Airfare - Travel Tickets, Ground Transportation, Vehicles and Vehicle Fleet Management, Water and Sanitation, Insurance Services, Real Estate, Banking Services, Economic Development Materials, Fuel, etc. under our centralized purchasing category.

Profile Disclosure	Description	Reference (page references to WVL Annual Review 2019 unless otherwise specified
G4-13	Significant changes during the reporting period relating to size, structure, or ownership or its supply chain (incl. changes in location, operations, facilities, capital information and supplier information)	None related to size, structure and ownership. However, there has been a reduction in donor funding from the original estimates due to global and regional changes in socio-economic and the political fields. But internally World Vision Lanka has received more local partnership opportunities resulting in local fundraising.
G4-14	Explanation of whether and how the precautionary approach or principle is addressed by the organization	Enterprise Risk Management (ERM) - a holistic view of risk - approach is applied in alignment with the partnership ERM policy and Risk Management Framework. This ERM process encompasses all types of risks - financial, legal/compliance, strategic, staffing, physical harm to staff and children/beneficiaries (security, health & safety and environment), reputational, operational, etc. Thereby we identify the top 10 risks which need to be managed. This is assessed, evaluated and updated at regular intervals. Accordingly the treatment/mitigating measurements are taken. Internal Audit Department Staff related - police report, Child Protection Policy and the annual declaration of conflict of interest
G4-15	Externally developed economic, environmental, and social charters, principles, or other initiatives to which the organization subscribes or endorses	UNGC, Sphere standards, Humanitarian Accountability Partnership (HAP) standards, People In Aid, ICRC Code of Conduct, UN Convention on the Rights of the Child (UNCRC) and its optional protocols, National Guidelines for Village Child Development Committees.

Profile Disclosure	Description	Reference (page references to WVL Annual Review 2019 unless otherwise specified
G4-16	List coalitions and alliance memberships in which the organization:	South Asia Initiative to End Violence Against Children (SAIEVAC), NACG (National Co-group for Protection of Children)
	Holds a position on the governance body	National Action and Coordinating Group against Violence against Children(NACG)
	Douticipates in projects on	Inter-agency child protection working group
	Participates in projects or committees	Core-group working on police engagement
	Provides substantive funding beyond routine membership	Child Protection Network by District Secretariat - Colombo
	dues	Child Protection Network of Agencies for Colombo by NCPA
	Views membership as strategic	Line ministries we are networked with UNGC, Development Partners Group
		National, provincial, regional and local level partnership with the government. e.g. Medical Office of Health, Pradeshiya Sabha, etc.
		Scaling Up Nutrition Civil Society Alliance member
		Representation in the national level forums - Member of the Country Coordination Mechanism for Global fund for AIDS, TB and Malaria
		Member of the Nutrition steering Committee of the MoH
		Member of the Non Communicable disease Committee of the MoH
		National Disaster Management Cordination Committee (NDMCC), Humanitarian Country Team (HCT), Disaster Management Centre Core Group for Community Based Disaster Reduction and Mitigation (CBDRM), DRR Coalition for Schools, District level Disaster Management Committees
		INGO Coordination Mechanism
		DRR Coordination Committee

Profile Disclosure	Description	Reference (page references to WVL Annual Review 2019 unless otherwise specified
Identified ma	terial aspects and boundaries	
G4-17	Operational structure of the organization, including national offices, sections, branches, field offices, main divisions,	(structure and governance, programme locations, audit report)
	operating companies, subsidiaries, and joint ventures.	Pages 22, 25, 132-157.
G4-18	a. Explain the process for defining the report content and the Aspect Boundaries.	Third party validation and stakeholder feedback is captured, post-programme evaluations
	b. Explain how the organization has implemented the Reporting Principles for Defining Report Content.	
G4-19	Material Aspects identified in the process for defining report content.	The material aspects of WVL's programming centres around its child-focused interventions. Key indicators measure progress and change in the well-being among children in WVL's programme areas.
		In addition, WVL works to build the economic resilience and socio-economic stability of vulnerable communities and groups, among whom most vulnerable children are located. In 2019, we targeted over 80,000 most vulnerable children and their families among other beneficiaries.
		An innovative 'multi-dimensional vulnerability mapping' was completed to better understand the multiple factors that contribute to the vulnerability of children among WVL's target beneficiaries.
Stakeholder	engagement	
G4-24	List of stakeholder groups engaged by the organization	Page 23.
G4-25	Basis for identification and selection of stakeholders with whom to engage	Our stakeholder engagement is based on the strategy, the business plan and shared core values.
G4-26	Approaches to stakeholder engagement, including frequency of engagement by type and by stakeholder group	Page 124.
G4-27	Key topics and concerns that have been raised through stakeholder engagement, and how the organization has responded to those key topics and concerns, including through its reporting;	Topics and concerns differ from programme to programme and all our programmes ensure that community suggestions and concerns are intentionally accommodated and well-addressed.
	Report the stakeholder groups that raised each of the key topics and concerns	A semi-annual and annual reporting and reflection mechanism captures concerns and key topics in detail the issues raised and resolved during the financial year.

Profile Disclosure	Description	Reference (page references to WVL Annual Review 2019 unless otherwise specified
Report pro	file	
G4-29	Date of most recent previous report	(30 Sep 2018)
G4-30	Reporting cycle	Annual
G4-31	Contact point for questions regarding the report or its contents	Hasanthi Jeyamaha Manager Communication
G4-32	Table identifying the location of the Standard Disclosures in the report	This table
G4-33	Policy and current practice with regard to seeking external assurance for the report	No external assurance on G4 Reporting, however the contents of the Report have external assurances e.g. audit – PWC, evaluation of programme effectiveness and the delivery and quality of impact.
Governanc	e	
	GOVERNANCE STRUCTU	RE AND COMPOSITION
G4-34	Governance structure of the organization including committees responsible for decision-making on economic, environmental and social impacts	Page 22, 20-21. Country strategy and plans are approved by the Board and their subcommittees - Board Governance and Nomination Sub-Committee, Board Audit and Risk Management Sub-Committee, Board Ministry and Strategy Sub-Committee. These are subsequently converted into business plans for implementation and regularly monitored and take suitable decisions. Economic, environmental and social impacts are embedded in it and are monitored on a regular basis by the board and the management.
G4-35	Process for delegating authority for economic, environmental and social topics to senior executives and other employees.	An organisation structure that clearly stipulates the roles and responsibility at all levels
G4-36	Whether the organization has appointed an executive-level position or positions with responsibility for economic, environmental and social topics, and whether post holders report directly to the highest governance body	The senior management team/working directors, managers and Heads of departments, report to the National Director and the National Director reports to the Board.
G4-37	Processes for consultation between stakeholders and the highest governance body on economic, environmental and social topics (to whom, any feedback) Identify any topics related to programme effectiveness	Board field visits, Board Monthly Management Reports, review reports, evaluation reports, regular board and senior management meetings, open feedback policy

Profile Disclosure	Description	Reference (page references to WVL Annual Review 2019 unless otherwise specified
G4-38	The composition of the highest governance body and its committees	
	Report the composition of the highest governance body and its committees by: • Executive or non-executive	2 executive directors (The National Director and the Regional Leader are World Vision employees) and 8 non-executive directors. All the non-executive directors act on voluntary capacity.
	Independence	act on voluntary capacity.
	Tenure on the governance body	Three terms (three years per term) Goodwill Ambassadors (06)
	Number of each individual's other significant positions and commitments, and the nature of the commitments	Nil.
	• Gender	60 : 40 (excluding the ex-officio members)
	Membership of under-represented social groups	None
	Competencies relating to economic, environmental and social impacts	Business leaders from the corporate and social sectors (bankers, lawyers, senior executives, corporate heads and religious leaders)
	Stakeholder representation	None.
G4-39	Indicate whether the Chair of the highest governance body is also an executive officer	No. Board Chair is non-executive Pages 12.
	Report the division of powers between the highest governance body and the management and/or executives	The highest governance body is responsible for ensuring good governance in the organisation while the management focuses on administrating the organisation.
G4-40	Process for determining the qualifications and expertise of the members of the highest governance body	The Board subcommittee on Board composition and selection
	Whether and how diversity is considered	A Board selection matrix is used on World Vision's Global Governance Guidelines to identify skills and
	Whether and how independence is considered	disciplines that support both local and global operations of World Vision.
	Whether and how expertise and experience relating to economic, environmental and social topics are considered	Board as a separate body looks into high level governance and strategy areas independent of the management.
	551.5.00.00	Board Member selection criteria looks at the expertise, experience and the unique value which are beneficial for World Vision each member brings to the table.

Profile Disclosure	Description	Reference (page references to WVL Annual Review 2019 unless otherwise specified
G4-40	Whether and how stakeholders (including shareholders) are involved	On need basis
	(including shareholders) are involved	Pages 12-17.
	Address qualifications and expertise	
	relating to guiding programme effectiveness	
G4-41	Processes in place for the highest governance body to ensure, that conflicts of interest are avoided Report whether conflicts of interest are disclosed to stakeholders, including, as a minimum:	External audit and related party disclosure
	Cross-board membership	A conflict of interest disclosure is done annually.
	Cross-shareholding with suppliers and other stakeholders	
	Existence of controlling shareholder	
	Related party disclosures	
HIGH	HEST GOVERNANCE BODY'S ROLE IN SE	tting purpose, values, and strategy
G4-42	Report the highest governance body's and senior executives' roles in the development, approval, and updating of the organization's purpose, value or mission statements, strategies, policies, and goals related to economic, environmental	Organisation's value or mission statements are non- negotiable and are the anchors across the global partnership. Country strategy, policies etc. are developed by the management and approved by the Board.
	and social impacts.	
		NCIES AND PERFORMANCE EVALUATION
G4-43	The measures taken to develop and enhance the highest governance body's collective knowledge	Board Development, orientation, training, field visits, World Vision international forums for Board members and Board retreats.
G4-44	a. Report the processes for evaluation of the highest governance body's performance with respect to governance of economic, environmental and social topics. Report whether such evaluation is independent or not, and its frequency. Report whether such evaluation is a self-assessment.	Governance Review conducted once in five years is the highest governance level assessment and is conducted by peers of other international Board Members and high-level leadership. Generally a Peer Review team consists of a Board Member of another country, a National Director of another country and two senior directors of World Vision International Governance Department. The Peer Review also includes self-assessment.

Profile Disclosure	Description	Reference (page references to WVL Annual Review 2019 unless otherwise specified
G4-44	b. Report actions taken in response to evaluation of the highest governance body's performance with respect to governance of economic, environmental and social topics, including, as a minimum, changes in membership and organizational practice.	Following every Peer Review a set of recommendations is given for the Management's consideration. The Management in turn comes up with a plan of action to implement recommendations over a period of time.
	HIGHEST GOVERNANCE BODY'S	ROLE IN RISK MANAGEMENT
G4-45	 a. Report the highest governance body's role in the identification and management of economic, environmental and social impacts, risks, and opportunities. Include the highest governance body's role in the implementation of due diligence processes. b. Report whether stakeholder consultation is used to support the highest governance body's identification and management of economic, environmental and social impacts, risks, and opportunities. Address procedures for overseeing programme effectiveness 	They review the risk portfolio given by the management and advice on due diligence processes. Cross functional team assesses risks, and a risk table is prepared for Board's deliberation. Stakeholder consultation is obtained by the cross functional teams. Constant feedback and regular communication on Programme Effectiveness and project plans with the decision makers.
G4-46	The highest governance body's role in reviewing the effectiveness of the organization's risk management processes for economic, environmental and social topics	Advisory role
G4-47	The frequency of the highest governance body's review of economic, environmental and social impacts, risks, and opportunities	At planned Board meetings and Board subcommittee meetings. A monthly management report is also shared with the Board. Field visits provide them the opportunity to gain first-hand experiences of what's implemented in the field. Board meeting agendas.

Profile		Reference (page references to WVL Annual Review		
Disclosure	Description	2019 unless otherwise specified		
HIGHEST GOVERNANCE BODY'S ROLE IN SUSTAINABILITY REPORTING				
G4-48	The highest committee or position that formally reviews and approves the organization's sustainability report and ensures that all material Aspects are covered	The Senior Leadership Team (SLT) Pages 18-19.		
HIGHES	T GOVERNANCE BODY'S ROLE IN EVAL SOCIAL PERF	UATING ECONOMIC, ENVIRONMENTAL AND FORMANCE		
G4-49	The process for communicating critical concerns to the highest governance body	Critical concerns are taken up at Board meetings and special meetings are arranged on need basis.		
		The Board is kept informed on a regular basis.		
G4-50	The nature and total number of critical concerns that were communicated to the highest governance body and the mechanism(s) used to address and resolve them	Less than 5 critical concerns. Consultation, legal and paralegal advice, third party review, independent investigations followed by urgent decisions.		
	REMUNERATION A	and incentives		
G4-51	a. Report the remuneration policies for the highest governance body and senior executives for the below	Non-executive directors are volunteers and do not get any fixed or variable pay mentioned below Executive Director for WVL (National Director) gets		
	types of remuneration:	remunerated on fixed salary and benefits		
	Fixed pay and variable pay: - Performance-based pay - Equity-based pay	Executive director World Vision International (the Regional Leader) is remunerated by the WVI Office and not by WVL		
	- Bonuses - Deferred or vested shares	Salary is reviewed by the regional P&C and as per HAY grading method		
	Sign-on bonuses or recruitment incentive payments	Annual salary benchmarking exercise followed by salary revision based on market survey.		
	Termination payments			
G4-52	Report the process for determining remuneration. Report whether remuneration consultants are involved in determining remuneration and whether they are independent of management. Report any other relationships which the remuneration consultants have with the organization.	Remuneration consultants are involved. Implemented by the Senior Leadership Team with the approval of the National Director.		

Profile Disclosure	Description	Reference (page references to WVL Annual Review 2019 unless otherwise specified
G4-53	Report how stakeholders' views are sought and taken into account regarding remuneration, including the results of votes on remuneration policies and proposals, if applicable.	Not Applicable
Ethics and In	ntegrity	
G4-56	Describe the organization's values, principles, standards and norms of	Core values Page 158.
	behavior such as codes of conduct and codes of ethics.	Vision/identity statement Page 1.
		Acknowledgement of email Policy
		Code of Conduct Policy
		Safe Guarding Policy
		Corporate Code of Conduct Policy
		Covenant of Partnership
		Dress code policy
		Employment of Relatives Policy
		Harassment Prevention Policy
		Internet Policy
		Kidnapping and Hostage Taking policy
		Leave and Attendance Policy
		Substance Abuse Policy
G4-57	The internal and external mechanisms for seeking advice on ethical and lawful behavior, and matters related to organizational integrity, such as helplines or advice lines	Grievance mechanism, Reporting lines to address staff matters, staff care, legal counsel and management action Page 128.
G4-58	The internal and external mechanisms	Page 128.
	for reporting concerns about unethical or unlawful behavior, and matters	Whistle blower
	related to organizational integrity, such as escalation through line management, whistleblowing mechanisms or hotlines	Grievance mechanism, Our Voice Survey (feedback mechanism)
		Reporting lines to address staff matters, staff care, legal counsel and management action
		P&C disciplinary action and Anti-corruption guidelines.

	SPECIFIC STANDARD DISCLOSURES	FOR NGO SECTOR
Profile Disclosure	Description	Reference (page references to WVL Annual Review 2019unless otherwise specified
	ECONOMIC DISCLOSURES FOR T	THE NGO SECTOR
G4 Aspects		
Economic Performance G4-EC1	DIRECT ECONOMIC VALUE GENERATED AND DISTRIBUTED	Pages 132-157.
	Report net income as part of 'Direct economic value generated'.	
	Information on the creation and distribution of economic value provides a basic indication of how the organization has created wealth for affected stakeholders.	
	For NGOs where it reads Economic Value Generated and Distributed (EVG&D) should be understood as 'Economic Value'.	
	Net income includes grants, donations and contracts.	
	Most NGOs may read 'payments to providers of capital' as financial payments made to banks and other providers of capital (apart from donors). It also includes fund balance distributed at dissolution of the entity.	
	'Community investments' include those other than investments made to support the NGO core goals.	
Sector Specific	Aspects	
Resource Allocation G4-DMA	REQUIRED SECTOR SPECIFIC DMA*	Pages 132-157.
Socially- Responsible Investment	This sector specific Aspect does not contain Indicators	
	To address this Aspect, the organization may use alternative indicators or develop their own indicators. Organization-specific indicators included in the report should be subject to the GRI Reporting Principles and have the same technical rigor as GRI's Standard Disclosures.	

Profile Disclosure	Description	Reference (page references to WVL Annual Review 2019unless otherwise specified
Ethical	SECTOR SPECIFIC GUIDANCE FOR DMA	·
Fundraising G4-DMA	Procedures related to monitoring of compliance with policy on acceptance of donations, including gifts in kind.	
	Procedures related to compliance by third parties and/ or agents with policies.	
	Sources of funding by category and five largest donors and monetary value of their contribution.	
	environmental disclosures for the i	NGO SECTOR
G4 Aspects		
Products and Services G4-EN27	EXTENT OF IMPACT MITIGATION OF ENVIRONMENTAL IMPACTS OF PRODUCTS AND SERVICES	Page 129.
	Report quantitatively the extent to which environmental impacts of activities have been mitigated during the reporting period.	
LAB	OR PRACTICES AND DECENT WORK DISCLOSURE	s for the ngo sector
G4 Aspects		
Occupational Health and Safety G4-DMA	Describe programs related to assisting volunteers regarding serious diseases, including whether such programs involve education and training, counseling, prevention and risk control measures, or treatment.	Not Applicable
G4-LA6	Where applicable, report types of injury, injury rate (IR) and occupational diseases rate (ODR) and work-related fatalities for volunteers by category, and by:	
	Region Gender	
G4-LA7	Given the high numbers of volunteers working in the NGO sector, an organization also has a duty of care towards them. Where full- and/or part-time volunteers are critical for the running of the organization, it is relevant for an organization to report on injury rates.	
	Report whether there are volunteers who are involved in occupational activities who have a high incidence or high risk of specific diseases.	

		D. C
Profile Disclosure	Description	Reference (page references to WVL Annual Review 2019 unless otherwise specified
Training and	SECTOR ADDITIONS TO G4 INDICATORS	
Education G4-LA9	Report the average hours of training that the organization's volunteers have undertaken during the reporting period, by: Gender	10.6 hours per person for 546 staff who received various trainings.
	Volunteer category Refer to G4-10 for categories of volunteers and identify training hours per category.	Management Essentials, Technical Programming, Mentoring, Orientation, LINGO, SAP Academy, Community Immersion Proposal Pro, Community
G4-LA10	Programmes for skills management and lifelong learning that support the continued employability	Voice and Action and other.
	of employees and assist them in managing career endings.	The online trainings and other field level trainings are not captured in this
Labor Practices Grievance	REQUIRED SECTOR SPECIFIC DMA*	(former NGO9)
Mechanisms G4-DMA	Mechanisms for workforce feedback and complaints, and their resolution	Page 128.
	SOCIETY DISCLOSURES FOR THE NGO	SECTOR
G4 Aspects		
Anti-corruption G4-SO3	Report the total number and percentage of programs assessed for risks related to corruption.	Our 34 operations are assessed on an annual basis by our compliance and audit teams.
G4-SO5	Identify programs assessed for risks related to corruption.	Identified risks were promptly addressed.
	Report the total number of confirmed incidents in which volunteers and members of governance bodies were dismissed or disciplined for corruption.	Not Applicable
	PRODUCT RESPONSIBILITY DISCLOSURES FOR T	HE NGO SECTOR
G4 Aspects		
Marketing Communications	Include specific reference to ethical fundraising, including with reference to respect for rights of affected stakeholders and donors.	Not Applicable
	Report any codes or voluntary standards relating to fundraising and marketing communication applied across the organization.	

Profile Disclosure	Description	Reference (page references to WVL Annual Review 2019unless otherwise specified
Sector Specific Asp	pects	
Affected Stakeholder Engagement	Processes for involvement of affected stakeholder groups in the design, implementation, monitoring and evaluation of policies and programs	Page 124.
Feedback, Complaints and Action	REQUIRED SECTOR SPECIFIC DMA* Mechanisms for feedback and complaints in relation to programs and policies and for determining actions to take in response to breaches of policies	Page 125.
Monitoring, Evaluation and Learning	REQUIRED SECTOR SPECIFIC DMA* System for program monitoring, evaluation and learning, (including measuring program effectiveness and impact), resulting changes to programs, and how they are communicated	Page 126.
Gender and Diversity	REQUIRED SECTOR SPECIFIC DMA* Measures to integrate gender and diversity into program design and implementation, and the monitoring, evaluation, and learning cycle	Page 127.
Public Awareness and Advocacy	REQUIRED SECTOR SPECIFIC DMA* Processes to formulate, communicate, implement, and change advocacy positions and public awareness campaigns	Page 61-62
Coordination	REQUIRED SECTOR SPECIFIC DMA* Processes to take into account and coordinate with the activities of other actors	Page 23.



GRI Compliance

Community Participation is practiced as a foundational principle in our Learning through Evaluation with Accountability and Planning (LEAP) standards and explicitly includes participation of all partners.

Partners/stakeholders include but are not limited to children and families, local communities and their organizations, and relevant government officials. Special focus has given to identify the most vulnerable children in communities and mechanisms have been developed to include them in the programme as well. Especially, the primary data collection has been taken place in partnership with Village Child Development Committees (VCDCs) - the Government Structure, established at each Grama Niladhari (GN) Level for Child Protection.

The Urban Baseline Survey was conducted adapting the National Baseline Process to understand the Programme context in Wattala and Ja-Ela and it has given equal opportunity for communities including children to participate and express their views on programme planning and designing. Further, the design, monitoring and evaluation activities are considered as an opportunity to build capacity

Involvement of affected stakeholder groups

Involvement of affected stakeholder Groups in the design, implementation, monitoring and evaluation of policies and programmes

among programme partners and stakeholders in all Programs.

Activity Monitoring in mobile applications enable staff, volunteers, Sponsorship Field Assistants to Monitor detailed implementation plan activities at community level and capture participation of children. Community-based participatory monitoring systems are established, to captured their voice in the decision making process. Programming staff respect the confidentiality of personal information disclosed by respondents and a due coursed process.

They obtain informed consent from respondents for the purposes to which their data will be used. Programming staff communicate evaluation findings in ways that clearly respect our partners' dignity and security.

In an emergency response, World Vision endeavours to ensure that people affected by disasters are active participants throughout the disaster management process – from the initial response through the rehabilitation process. Special attention is paid to children and other vulnerable groups.

Mechanisms for feedback and complaints

Mechanisms for feedback and complaints in relation to programmes and policies and for determining actions to take in response to breaches of policies.

Our primary accountability is to the children and communities we serve. Key principles that promote accountability to children and communities include transparency, openness, informed consent (providing children and communities with the information they need to make informed decisions), appropriate mechanisms for reporting concerns, and accountability for results (allowing communities to contribute to defining and measuring success). All programmes introduced appropriate mechanisms such as suggestion box to handle feedback and complaints. Further our programmes are in the process of recording all received complaints or feedbacks and continuous following-up have been in place until necessary actions are in place.

Development programming approach was put into action through a suggested eight standard



GRI Compliance

steps approach. The steps include getting to know each other, joint exploration, planning, co-creating, defining roles and expectations, managing and institutional and social sustainability in development. The programme staff follow these steps in collaboration with communities and local stakeholders. It leads staff and communities through a participatory, empowering process to research, design, manage and integrate into ongoing community structures and capabilities.

In an emergency response, people affected by disasters are always active participants throughout the disaster management process - from the initial response through the rehabilitation process. Special attention is accorded to children, women and other vulnerable groups.



Monitoring and evaluation systems are primarily based on Learning through Evaluation with Accountability and Planning (LEAP) standards of semiannual and annual performance monitoring.

Annual Community Reflection Process (ACRP) is done jointly by staff, children, community and the respective stakeholders, including the government and share the resulting changes and deciding on upcoming programme priorities jointly. This leads to reflections, lessons learning and course correction required for the improvement of the project performance, effectiveness, management and sustainability.

Urban Baseline was conducted covering Wattala and Ja-Ela Area Programmes to set benchmark for outcome level indicators for Urban Programmes. This process was planned jointly with communities, partners and results were disseminating at all levels.

Further by scaling up activity monitoring through Horizon Mobile enables

Programme monitoring evaluation

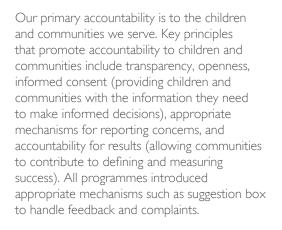
Systems for programme monitoring, evaluation and learning, resulting changes to programmes and how they are communicated

track progress of all DIP activities at each planned community level. Regular monitoring through monthly activity tracking continue, and monthly management meetings within the programme team as part of programme management successfully continued covering all Programme Areas. Outputs are monitored and reported on every six months and quarter reflections are facilitated at zonal level to track the progress and recommendations are shared with stakeholders.

The communication of results and impacts is generally made through monthly management report, annual and semi-annual reports. The dissemination of some significant results also take place through a range of World Vision publications such as the annual report, child wellbeing report, brochures, fact sheets and our dedicated website. Some of these are also featured in external media and in sponsors and donor owned websites and other publications.

Integration of Gender

Measures to integrate gender and diversity into programme design, implementation, and the monitoring, evaluation and learning cycle



Development programming approach was put into action through a suggested eight-standard steps approach. The steps include getting to know each other, joint exploration,



GRI Compliance

planning, co-creating, defining roles and expectations, managing and institutional and social sustainability in development. The programme staff follow these steps in collaboration with communities and local stakeholders. It leads staff and communities through a participatory, empowering process to research, design, manage and integrate into ongoing community structures and capabilities.

In an emergency response, people affected by disasters are always active participants throughout the disaster management process - from the initial response through the rehabilitation process. Special attention is accorded to children, women and other vulnerable groups.



GRI Compliance

World Vision Lanka encourages a culture of performance, accountability and adherence to values and to this end, has in place several mechanisms to facilitate workforce feedback and complaints including a standard grievance policy. Staff are also encouraged to use the special mailbox to which any feedback or grievances could be sent.

The organization conducts an annual staff engagement survey among all staff globally where staff are encouraged to voice their sentiments about the organisation

Mechanisms for workforce feedback

Mechanisms for workforce feedback, complaints, and their resolution

and how engaged they feel. The survey is anonymous and attracted this year a global response of around 90% of staff while Sri Lanka had a response rate of 94%.

World Vision Lanka responds to any concerns raised through this survey in a regular dialogue between management and staff at all levels.

Additionally, the Integrity and Protection Hotline (Whistle blower) is available to all staff for direct feedback of any grievances.

Direct and Indirect Emissions


Total direct emissions and indirect greenhouse gas emissions by weight

As the natural environment is critical for sustaining life – providing air, water, food and shelter – good stewardship plays an important part in ensuring the sustained well-being of children, families and communities.

We recognise the impacts that human activities can have on the natural environment and our planet's climate; including our own activities as an organisation (air travel, energy and resource use, transportation, supply chain choices, etc.).

Over the last few years we have intentionally worked towards improving its environmental performance in an effort to reduce the organisation's contribution to climate change and environmental degradation.

In 2010 we decided to track the carbon footprint of our operations in four selected areas - air travel, fuel consumption, electricity and paper use — which were identified as the most significant of our programmes.



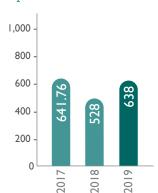
GRI Compliance

CO₂ Tonnes

	FY17	FY18	FY19
Purchased electricity	244	153	233
In house energy use	25	22	21
Vehicle fuel use	244	285	251
Paper use	12	22	23
Air travel	116	47	109
Total CO2 emission	642	528	638
Fleet	72	72	72

Total CO₂ Emission

CO₂ tonnes









APAG/NYR/ADK/LD/DM

Independent Auditors' report

To the Members of World Vision Lanka (Guarantee) Limited

Report on the audit of the Financial Statements

Opinion

We have audited the Financial Statements of World Vision Lanka (Guarantee) Limited, ('the Company'), which comprise the statement of financial position as at 30 September 2019 and the statement of comprehensive Income, statement of changes in reserves and statement of cash flows for the year then ended, and notes to the Financial Statements, including a summary of significant accounting policies.

In our opinion, the accompany Financial Statements give a true and fair view of the financial position of the Company as at 30 September 2019 and its Financial Performance and its Cash Flows for the year then ended in accordance with Sri Lanka Statement of Recommended Practice for Not-for-Profit Organizations (Including Non-Governmental Organizations) (SL SoRP-NPOs [including NGOs]) issued by the Institute of Chartered Accountants of Sri Lanka.

Basis for opinion

We conducted our audit in accordance with Sri Lanka Auditing Standards (SLAuSs). Our responsibilities under those standards are further described in the Auditor's responsibilities for the audit of the Financial Statements section of our report. We are independent of the Company in accordance with

the Code of Ethics issued by CA Sri Lanka (Code of Ethics) and we have fulfilled our other ethical responsibilities in accordance with the Code of Ethics. We believe that the audit evidence we have obtained is sufficient and appropriate to provide a basis for our opinion.

Responsibilities of management and those charged with governance for the financial statements

Management is responsible for the preparation of financial statements that give a true and fair view in accordance with Sri Lanka Statement of Recommended Practice for Not-for-Profit Organizations (Including Non-Governmental Organizations) (SL SoRP-NPOs [including NGOs]) issued by the Institute of Chartered Accountants of Sri Lanka and for such internal control as management determines is necessary to enable the preparation of Financial Statements that are free from material misstatement, whether due to fraud or error.

In preparing the Financial Statements, management is responsible for assessing the Company's ability to continue as a going concern, disclosing, as applicable, matters related to going concern and using the going concern basis of accounting unless management either intends to liquidate the Company or to cease operations, or has no realistic alternative but to do so.

Those charged with governance are responsible for overseeing the Company's financial reporting process.

Auditor's responsibilities for the audit of the financial statements

Our objectives are to obtain reasonable assurance about whether the Financial Statements as a whole are free from material misstatement, whether due to fraud or error, and to issue an auditor's report that includes our opinion. Reasonable assurance is a high level of assurance, but is not a guarantee that an audit conducted in accordance with SLAuSs will always detect a material misstatement when it exists. Misstatements can arise from fraud or error and are considered material if, individually or in the aggregate, they could reasonably be expected to influence the economic decisions of users taken on the basis of these financial statements.

As part of an audit in accordance with SLAuSs, we exercise professional judgment and maintain professional skepticism throughout the audit. We also:

- Identify and assess the risks of material
 misstatement of the financial statements, whether
 due to fraud or error, design and perform audit
 procedures responsive to those risks, and obtain
 audit evidence that is sufficient and appropriate
 to provide a basis for our opinion. The risk of not
 detecting a material misstatement resulting from
 fraud is higher than for one resulting from error,
 as fraud may involve collusion, forgery, intentional
 omissions, misrepresentations, or the override of
 internal control.
- Obtain an understanding of internal control relevant to the audit in order to design audit procedures that are appropriate in the circumstances, but not for the purpose of expressing an opinion on the effectiveness of the Company's internal control.
- Evaluate the appropriateness of accounting policies used and the reasonableness of accounting estimates and related disclosures made by management.

- Conclude on the appropriateness of management's use of the going concern basis of accounting and, based on the audit evidence obtained, whether a material uncertainty exists related to events or conditions that may cast significant doubt on the Company's ability to continue as a going concern. If we conclude that a material uncertainty exists, we are required to draw attention in our auditor's report to the related disclosures in the Financial Statements or, if such disclosures are inadequate, to modify our opinion. Our conclusions are based on the audit evidence obtained up to the date of our auditor's report. However, future events or conditions may cause the Company to cease to continue as a going concern.
- Evaluate the overall presentation, structure and content of the Financial Statements, including the disclosures, and whether the Financial Statements represent the underlying transactions and events in a manner that achieves fair presentation.

We communicate with those charged with governance regarding, among other matters, the planned scope and timing of the audit and significant audit findings, including any significant deficiencies in internal control that we identify during our audit.

Report on other legal and regulatory requirements

As required by section 163 (2) of the Companies Act No. 07 of 2007, we have obtained all the information and explanations that were required for the audit and, as far as appears from our examination, proper accounting records have been kept by the Company.

06 December 2019 Colombo

(all amounts in Sri Lanka Rupees)

	Note —	30	September
	Note —	2019	2018
ASSETS			
Non-Current Assets			
Land and Buildings	8	287,177,806	295,725,371
Investments	9	282,500,000	250,000,000
		569,677,806	545,725,371
Current Assets			
Receivables	10	45,889,884	48,792,864
Deposits and Prepayments	11	14,262,994	14,807,891
Cash and Cash Equivalents	20	1,109,929,038	1,048,254,998
		1,170,081,916	1,111,855,753
Total Assets		1,739,759,722	1,657,581,124
FUNDING & LIABILITIES			
Accumulated Funds			
Unrestricted Funds	13	741,326,097	573,714,814
Restricted Funds	14	127,447,156	135,258,363
Designated Fund	15	37,218,224	37,218,224
		905,991,478	746,191,401
Non-Current Liabilities			
Defined Benefit Obligations	17	240,898,447	254,110,441
		240,898,447	254,110,441
Current Liabilities			
Payables and Provisions	18	371,409,785	448,875,334
Grant Payable	12	22,544,137	25,555,680
Income Tax Liabilities	19.2	29,510,981	28,923,663
Bank Overdraft	20	169,404,893	153,924,605
Total Liabilities		592,869,797	657,279,282
Total Funding and Liabilities		1,739,759,722	1,657,581,124
-			

I certify that these financial statements have been prepared in compliance with the requirements of the Companies Act, No. 07 of 2007.

Scever

Finance Director

The Board of Directors is responsible for these Financial Statements. Signed for and on behalf of the Company by; The accounting policies and notes on pages 138 through 156 form an integral part of the Financial Statements.

Director

Director 06 December 2019 Colombo Director

(all amounts in Sri Lanka Rupees)

	Note —	Year ended 30 Se	
	TAOLE	2019	2018
Operating Income			
Incoming Resources	3	3,228,716,823	3,292,244,760
Operating Expenditure			
Direct Staff Cost		(541,592,835)	(527,925,767)
Other Direct Cost	4.1	(2,254,667,681)	(2,299,303,918
Other Indirect Cost		(222,757,511)	(205,267,923)
Total Project Cost	4	(3,019,018,027)	(3,032,497,608)
Net Surplus of Operating Activities		209,698,796	259,747,152
Administrative Cost		(231,433,197)	(259,747,152)
Revenue Earned From Other Activities	5	170,500,209	88,847,35
Net Surplus Before Taxation		148,765,807	88,847,35
Income Tax Expenses	19.1	(1,252,988)	(1,055,340)
Net Surplus For the Year		147,512,819	87,792,01
OTHER COMPREHENSIVE INCOME			
Gain/ (Loss) due to Change in Assumptions on Defined Benefit Obligations		21,734,402	(7,629,864)
Currency Translation Difference		-	(3,709)
Total Other Comprehensive Loss for the Year		21,734,402	(7,633,573)
Total Comprehensive Income for the Year		169,247,221	80,158,438

(all	amounts	in	Sri	Lanka	Ru	pees
---	-----	---------	----	-----	-------	----	------

(all amounts in Sri Lanka Rupees)				
	Restricted Funds	Designated Funds	Unrestricted Funds	Total
Balance at 01 October 2017	199,338,731	21,202,034	506,715,955	727,256,720
Fund received during the year	3,231,021,003	-	-	3,231,021,003
Funds transferred to Statement of Comprehensive income	(3,292,244,760)	-	-	(3,292,244,760)
Surplus for the year	-	-	87,792,011	87,792,011
Other comprehensive loss for the year	-	-	(7,633,573)	(7,633,573)
Transfers to Unrestricted Fund	(2,856,611)	-	2,856,611	-
Transfers to Designated Fund (Note 15)	-	16,016,190	(16,016,190)	-
Balance as at 30 September 2018	135,258,363	37,218,224	573,714,814	746,191,401
Fund received during the year	3,219,269,677	-	-	3,219,269,677
Funds transferred to Statement of Comprehensive income	(3,228,716,823)	-	-	(3,228,716,823)
Surplus for the year	-	-	147,512,819	147,512,819
Other comprehensive loss for the year	-	-	21,734,402	21,734,402
Transfers (to) /From Unrestricted Fund	1,635,938	-	(1,635,938)	-
Balance as at 30 September 2019	127,447,156	37,218,224	741,326,097	905,991,478

The accounting policies and notes on pages 138 through 156 form an integral part of the Financial Statements.

(all	amounts	in	Sri	Lanka	Rupees))
---	-----	---------	----	-----	-------	---------	---

	Note —	Year ende	ed 30 September
		2019	2018
Cash Flows From / (Used in) Operating Activities			
Net Surplus Before Taxation		148,765,807	88,847,35
Adjustments for			
Depreciation	8	8,547,565	15,576,07
Provision for Gratuity	17	39,142,569	42,905,53
Profit on Sale of Property, Plant & Equipment	5	(55,119,448)	(4,321,156
Exchange difference on revaluation		-	(3,709
Interest Income	5	(115,380,761)	(84,526,195
Net Cash Flow (Used in)/ From before Working Capital Changes		25,955,732	58,477,898
(Increase)/ Decrease in Receivables		37,832,122	2,447,81
(Increase) /Decrease in Deposits and Prepayments		544,897	9,970,12
(Increase) /Decrease in Grant Receivable/Payable		(3,011,543)	274,379,99
Increase/ (Decrease) in Payables		(77,465,548)	132,568,76
Cash Generated from Operations		(16,144,340)	477,844,59
Payment of Taxes		(665,670)	(665,670
Gratuity Paid	17	(30,620,161)	(16,867,997
Net Cash from Operating Activities		(47,430,171)	460,310,93
Cash Flows From Investing Activities			
Proceeds from Sale of Property, Plant & Equipment		55,119,448	4,321,15
Interest received	5	80,451,619	53,414,34
Investment in interest bearing instruments.		(32,500,000)	
Net Cash from Investing Activities		103,071,067	57,735,49
Cash Flows From / (Used in) Financing Activities			
Cash Received from Donors not Used/ (Used)		(9,447,145)	(77,297,346
Net Cash From /(Used in) Financing Activities		(9,447,145)	(77,297,346
Net Increase in Cash and Cash Equivalents		46,193,752	440,749,08
Cash and Cash Equivalents at the Beginning of the Year	20	894,330,393	453,581,31
Cash and Cash Equivalents at the End of the Year	20	940,524,145	894,330,393

The accounting policies and notes on pages 138 through 156 form an integral part of the Financial Statements.

| 36 | World Vision Lanka | Annual Report 2019

CORPORATE INFORMATION

General

World Vision Lanka (Guarantee) Limited (World Vision Lanka) was incorporated under the Companies Act No, 07 of 2007 as a company limited by guarantee.

The registered office is located at 619/8, Dr. Danister De Silva Mawatha, Colombo-09. The object of the World Vision Lanka is to help destitute, needy and orphan children including families and communities without discrimination of nationality, caste or creed and to undertake relief of those affected by natural calamities and during emergencies and to help the poor and needy to achieve self reliance.

World Vision Lanka is domiciled in Sri Lanka and is the local representation of World Vision International. Even though World Vision Sri Lanka is incorporated as a company, it has all the characteristics of a not for profit organization. Hence, it prepares financial statements in accordance with the statement of Recommended Practice for not for profit organization.

Principal Activities and Nature of Operations

The principal activity of World Vision Lanka focuses on four main sectors namely; economic development, education, health and nutrition and water and sanitation including the cross cutting areas, such as protection including child protection, environment, gender and peace building. To achieve these objectives, World Vision Sri Lanka carries out various projects located around various regions of Sri Lanka.

Date of Authorization for Issue

The Financial Statements of World Vision Lanka (Guarantee) Limited for the year ended 30 September 2019 were authorized for issue in accordance with a resolution of the Finance Committee on 06 December 2019.

2. BASIS OF PREPARATION AND SUMMARY OF SIGNIFICANT ACCOUNTING **POLICIES**

2.1 Basis of Preparation

These financial statements have been prepared in accordance with the Sri Lanka Statement of Recommended Practice for Not-for-Profit Organisations issued by the Institute of Chartered Accountants of Sri Lanka.

Going Concern

The Financial Statements of the World Vision Lanka (Guarantee) Limited have been prepared on the assumption that the company would be able to continue its operations in the foreseeable future.

Comparative Information

The accounting policies have been consistently applied by the Entity and are consistent with those used in the previous year. Previous year's figures and phrases have been re-arranged wherever necessary, to conform to the current year's presentation.

2.2 **CHANGES IN ACCOUNTING POLICIES**

The accounting policies adopted are consistent with those of the previous financial year.

CRITICAL ACCOUNTING ESTIMATES AND JUDGMENTS

Estimates and judgments are continually evaluated and are based on historical experience and other factors, including expectations of future events that are believed to be reasonable under the circumstances.

Critical accounting estimates and assumptions

The Company makes estimates and assumptions concerning the future. The resulting accounting estimates will, by definition, seldom equal the related actual results. The estimates and assumptions that have a significant risk of causing a material adjustment to the carrying amounts of assets and liabilities within the next financial year are outlined below:

Defined benefit plan – Gratuity

The present value of the defined benefit obligations depends on a number of factors that are determined on an actuarial basis using a number of assumptions. The assumptions used in determining the net cost (income) for defined benefit obligations include the discount rate, future salary increment rate, mortality level, withdrawal and disability rates and retirement age. Any changes in these assumptions will impact the carrying amount of defined benefit obligations.

The Company determines the appropriate discount rate at the end of each year. This is the interest rate that is used to determine the present value of estimated future cash outflows expected to be required to settle the pension obligations. In determining the appropriate discount rate, the Company considers the interest rates of government treasury bonds and the existing and expected inflation rates.

Other key assumptions for pension obligations are based in part on current market conditions.

SUMMARY OF SIGNIFICANT ACCOUNTING POLICIES

2.4.1 Taxation

As per the Inland Revenue Act No. 10 of 2006 (subsequent amendments there to) and under new Inland Revenue Act NO 24 of 2017, all Non-Governmental Organisations are liable for tax on 3% of all grants received during the year and are taxable at 28% subject to certain specified exemptions.

Notes to the Financial Statements World Vision Lanka (Guarantee) Limited Under the Inland Revenue Act No. 10 of 2006 (subsequent amendments there to) and under new Inland Revenue Act NO 24 of 2017the Company is eligible to apply for remission of income tax payable provided that the Commissioner General of Inland Revenue is satisfied that the Company had utilised the grants received for activities specified in the Act qualifying for remission and such activities have been carried out in areas identified by the Government for such purpose. Accordingly, the Company has applied for remission in each year of assessment in which the Company became liable for the NGO tax.

The Company is also liable to income tax on interest and other income at rates specified by the Inland Revenue Department. The interest income on which income tax has been deducted at source by the financial institutions in which deposits have been made.

Cash and Cash Equivalents

For the purpose of the cash flow statement, cash and cash equivalents comprise cash in hand, deposits held at call with banks and term deposits.

Foreign Currency Translation

(a) Functional currency and presentation currency

The financial statements are prepared and presented in Sri Lankan Rupees which is the functional and presentation currency of the Company.

(b) Translation in to presentation currency

All foreign exchange transactions are converted in to LKR at the rate of monthly average exchange rate prevailing in the month in which the transactions were affected.

C. was a si	Closing Ra	ite	Average F	Rate
Currency	2019	2018	2019	2018
USD	179.05	160.16	175.61	154.84

2.4.4 Land and Buildings

Buildings are initially recorded at cost and stated at historical cost less depreciation. Land is not depreciated. Buildings are depreciated on a straight line basis to write-off the cost of the building to its residual value over its estimated useful life time. Useful life of the building is estimated to be 20 years. The elevator is included under building asset class and the useful life is estimated to be 10 years.

Plant and equipment

All plant and equipment are charged directly in to expenses as it is deemed that they are purchased directly or indirectly for the purpose of project activities.

2.4.5 Receivables

Receivables are carried at anticipated realizable value. An estimate is made for doubtful receivables based on a review of all outstanding amounts at the year end. Irrecoverable balances are written-off during the year in which they are identified.

2.4.6 Funds

(a) Unrestricted Funds

Unrestricted funds are those that are available for use by World Vision Lanka at the discretion of the Board, in furtherance of the general objectives and which are not designated for specific purpose.

Surplus funds, if applicable are transferred from restricted funds to unrestricted funds in terms of the relevant Donor Agreements or with the prior approval of the Donor.

Contributions received from the general public are recognized in the statement of comprehensive Income on a cash basis.

(b) Restricted Funds

Where grants are received for use in an identified project or activity, such funds are held in a restricted fund account and transferred to the statement of financial activities to match with expenses incurred in respect of that identified project. Unutilized funds are held in their respective fund accounts and included under accumulated fund in the balance sheet until such time as they are required.

Funds collected through a fund raising activity for any specific or defined purpose are also included under this category.

Where approved grant expenditure exceeds the income received and there is certainty that the balance will be received such amount is recognized through receivables in the balance sheet.

The activities for which these restricted funds may and are being used are identified in the notes to the financial statements.

Defined contribution plans - Employees' Provident Fund and Employees' Trust

All employees are eligible for Employees' Provident Fund and Employees' Trust Fund contributions in line with the prevalent statutes and regulations. The council contributes 15% and 3% of gross employee emoluments to EPF and ETF respectively.

2.4.7 Provisions

Provisions are recognised when the Company has present legal or constructive obligation as a result of past events, it is probable that an outflow of resources embodying economic benefits will be required to settle the obligation, and a reliable estimate of the amount of the obligation can be made.

Provisions are measured at the present value of the expenditures expected to be required to settle the obligations using the pre-tax rate that reflects current market assessment of the time value of money and risks specific to the obligations. The increase in the provision due to passage of time is recognised as interest expense.

Employee benefits

(a) Defined benefit obligations

Defined benefit plans define an amount of benefit that an employee will receive on retirement, usually dependent on one or more factors such as age, years of service and compensation.

The liability recognised in the statement of financial position in respect of defined benefit plans are the present value of the defined benefit obligation at the statement of financial position date less the fair value of plan asses if any, together with adjustments for unrecognised past service cost. The defined benefit obligation is calculated by the Company using the projected unit credit method. The present value of the defined benefit obligation is determined by discounting the estimated future cash flows using the interest rates of government bonds in the absence of mature market corporate bonds in Sri Lanka. The government bonds are denominated in the currency in which the benefits will be paid, and that have terms to maturity approximating to the terms of the related pension liability.

Past service costs are recognised immediately in income, unless the changes to the plan are conditional on the employees remaining in service for a specific period of time (the vesting period). In this case, the past service costs are amortised on a straight-line basis over the vesting period.

(b) Defined contribution plans

All employees are members of the Employees' Provident Fund and Employees' Trust Fund, to which the Company contributes 15% and 3% respectively of such employees' basic or consolidated wage or salary. The company has no further obligation.

(c) Short term employee benefits

Wages, salaries, paid annual leave and sick leave, bonuses and non-monetary benefits are accrued in the year in which the associated services are rendered by employees of the Company.

Income Recognition

Incoming Resources

Income realized from restricted funds is recognized in the Statement of Comprehensive Income only when there is certainty that all of the conditions for receipt of the funds have been complied with and the relevant expenditure that is expected to compensate has been incurred and charged to the Statement of Comprehensive Income. Unutilised funds are carried forward as such in the balance sheet.

Gifts and donations received in kind are recognised at valuation at the time that they are distributed to beneficiaries, or if received for resale with proceeds being used for the purposes of the Project at the point of such sale.

All other income is recognised when the Company is legally entitled to the use of such funds and the amount can be quantified. This would include income receivable through fund raising activities and donations.

Grants are recognised in the financial statements at their fair value. When the grant relates to an expense it is recognised as income over the period necessary to match it with the costs, which it is intended to compensate for on a systematic basis.

Revenue

Interest earned is recognised on an accrual basis.

Net gains and losses on the disposal of property, plant and equipment and other non current assets, including investments, are recognised in the Statement of Comprehensive Income after deducting from the proceeds on disposal, the carrying value of the item disposed of and any related selling expenses.

Other income is recognised on an accrual basis.

2.4.10 Expenditure Recognition

Expenses in carrying out projects and other activities of World Vision Lanka are recognised in the statement of comprehensive income during the period in which they are incurred. Other expenses incurred in administration, restoring and maintaining of property, plant and equipment are accounted for on an accrual basis and charged to the statement of comprehensive income.

2.4.11 Deferred Income / Expenses

Where funds earmarked for projects are not fully utilised at the date of the Statement of Financial Position, such amounts are carried forward as deferred income.

Where expenses of projects exceed earmarked funds received and it is certain that donors will reimburse these expenses, such amounts at balance sheet date are carried forward as deferred expenses.

Notes to the Financial Statements Vision Lanka (Guarantee) Limited

2.4.12 Income Tax Expense

Income tax is provided in accordance with the provisions of the Inland Revenue Act No. 10 of 2006, on the profits earned by World Vision Lanka (Guarantee) Limited and in terms of section 96A; and is based on the elements of income and expenditure reflected in the Statement of Comprehensive income and on the elements of grants received, subject to exceptions.

Incoming resources

	2019	2018
Grants - Restricted	3,228,716,823	3,292,244,760
	3,228,716,823	3,292,244,760

Project Expenditure

	2019	2018
Government - Grant	431,563,373	592,110,780
Private Non-Sponsorship	379,188,037	395,440,357
Sponsorship	2,208,266,617	2,044,946,471
	3,019,018,027	3,032,497,608

Other direct costs

	2019	2018
Beneficiaries cost	1,937,664,869	1,981,245,788
Logistical support services	84,063,086	94,821,992
Transport and storage	76,871,966	103,803,401
Training	20,952,046	22,539,418
Communication and networking	51,347,748	40,479,377
Printing and stationary	11,883,021	20,354,863
Other cost	71,884,945	36,059,079
	2,254,667,681	2,299,303,918

5. **Other Revenue Earned**

	2019	2018
Interest income	115,380,761	84,526,195
Sale of assets and other disposable items	55,119,448	4,321,156
	170,500,209	88,847,351

Operating activities 6.

The following items have been charged in arriving at net surplus

	2019	2018
Project expenses (excluding staff cost)	2,418,838,727	2,466,232,760
Employee benefits (Note 6.1)	849,020,665	815,175,115
Audit fee and related expenses	1,500,000	1,200,000
	3,269,359,392	3,282,607,875

Staff cost

	2019	2018
Salaries and benefits	659,190,445	645,340,508
Defined contribution plan	150,687,651	126,929,074
Defined benefit obligation (Note 17)	39,142,569	42,905,533
	849,020,665	815,175,115

The average monthly number of employees in 2019 was 484 (2018 - 511) all of whom were full time employees.

World Vision Lanka (Guarantee) Limited Notes to the Financial Statements

Project Activity Summary 7.

	Transferred from Restricted Fund	icted Fund			Total amount expended	expended		Surplus/
Project	Organization	Amount	Funding	Direct Staff	Other direct	Other indirect	Total	(deficit) on project
	Direct Funding	1	Korea and Germany				1	1
Education and Life Skills	World Vision International Funding	43,869,540	WWI Funding	3,670,632	35,292,649	4,906,258	43,869,540	1
	Local Funding	2,235,089	Sri Lanka		2,136,835	98,254	2,235,089	1
		46,104,629		3,670,632	37,429,485	5,004,512	46,104,629	
	Direct Funding	16,465,993	Korea and Germany	1,465,531	13,629,306	1,371,156	16,465,993	1
Health and Nutrition	World Vision International Funding	118,555,382	WWI Funding	25,314,936	87,560,875	5,679,571	118,555,382	1
	Local Funding	9,374,525	Sri Lanka	2,255,568	6,492,388	626,568	9,374,525	1
		144,395,900		29,036,035	107,682,570	7,677,295	144,395,900	1
	Direct Funding	62,247,065	Korea and Germany		59,198,858	3,048,206	62,247,065	1
Water and Sanitation	World Vision International Funding	353,011,628	WWI Funding	36,626,183	304,924,160	11,461,285	353,011,628	ı
	Local Funding	71,881,248	Sri Lanka	068,180,9	64,541,328	1,258,030	71,881,248	1
		487,139,941		42,708,074	428,664,347	15,767,521	487,139,941	
	Direct Funding	146,561,280	Korea and Germany	6,928,903	127,181,482	12,450,895	146,561,280	1
Economic Development	World Vision International Funding	1,144,390,602	WWI Funding	198,901,835	871,638,311	73,850,455	1,144,390,602	1
	Local Funding	89,622,819	Sri Lanka	22,497,263	57,744,424	9,381,132	89,622,819	1
		1,380,574,701		228,328,002	1,056,564,217	95,682,482	1,380,574,701	
Emergency Response.	Direct Funding	37,483,093	Korea and Germany	3,696,316	31,980,388	1,806,389	37,483,093	1
Disaster Mitigation, Agriculture and Food	World Vision International Funding	28,417,328	WWI Funding	591,165	26,506,559	1,319,604	28,417,328	
Security	Local Funding	11,861,588	Sri Lanka		11,399,163	462,426	11,861,588	1
		77,762,010		4,287,482	69,886,110	3,588,419	77,762,010	

	Transferred from Restricted Fund	icted Fund			Total amount expended	t expended		Surplus/
Project	Organization	Amount	Funding	Direct Staff	Other direct	Other	Total	(deficit) on project
Child Protection.	Direct Funding	42,527,766	42,527,766 Korea and Germany	12,150,781	26,933,292	3,443,692	42,527,766	'
Community Engagement for Child Wellbeing and	World Vision International Funding	808,729,241	WWI Funding	198,137,086	519,904,887	90,687,267	808,729,241	1
Child Sponsorship	Local Funding	2,013,991	Sri Lanka	(657)	1,930,606	84,042	2,013,991	1
		853,270,998		210,287,210	548,768,786	94,215,002	853,270,998	1
Capacity Building of	Direct Funding	1	Korea and Germany				1	1
Partner Organisations, Networking and Peace	World Vision International Funding	8,035,446	WWI Funding	1,540,999	5,672,167	822,280	8,035,446	1
Building	Local Funding	1	Sri Lanka				ı	ı
		8,035,446		1,540,999	5,672,167	822,280	8,035,446	1
Total Project Funding/ Cost		2,997,283,626		519,858,433	2,254,667,681	222,757,511	2,997,283,626	1
Changes in Defined Benefit Obligations		21,734,402		21,734,402	ı	ı	21,734,402	,
		3,019,018,027		541,592,835	2,254,667,681	222,757,511	3,019,018,027	1
Administration		231,433,197		1			231,433,197	1
Total		3,250,451,224		541,592,835	2,254,667,681	222,757,511	3,250,451,224	•

8. Land and buildings

8.1 Gross Carrying Amounts

At Cost	Balance as at 01 October 2018	Additions	Disposals	Balance as at 30 September 2019
Land	73,704,300	-	-	73,704,300
Building / Elevator	268,069,962	-	-	268,069,962
Total Gross Carrying Amount	341,774,262	-	-	341,774,262

8.2 Accumulated Depreciation

At Cost	Balance as at 01 October 2018	Charge for the Year	Disposals	Balance as at 30 September 2019
Building / Elevator	46,048,891	8,547,565	-	54,596,456
Total Depreciation	46,048,891	8,547,565	-	54,596,456

8.3 Net book values

	2019	2018
Land	73,704,300	73,704,300
Building / Elevator	213,473,506	222,021,071
Net Book Value	287,177,806	295,725,371

8.4 Project Assets not included in Statement of Financial Position Stated at Historical Cost

Item	As at 01.10.2018 Rs.	Adjustments Rs.	Additions Rs.	Donation Rs.	Disposals Rs.	As at 30.09.2019 Rs.
Motor Vehicles	419,296,150	32,163,850	-	-	(90,499,500)	360,960,500
Motorbikes	12,174,047	1,698,080	832,800	(234,990)	(3,206,770)	11,263,167
Trailer and Bowsers	20,664,350	36,000	-	-	(11,739,750)	8,960,600
Grand Total	452,134,547	33,897,930	832,800	(234,990)	(105,446,020)	381,184,267

8.5 The useful lives of the assets are estimated as follows;

	2019	2018
Building	20 Years	20 Years
Elevator	10 Years	10 Years

9. Investments

Investments mainly consist of fixed deposits. The fixed deposits are with National Development Bank.

	2019	2018
Fixed Deposits	282,500,000	250,000,000
	282,500,000	250,000,000

Notes to the Financial Statements

The above deposits are held for the purpose of payment of staff gratuity and repatriation allowance. The average interest rate of these deposits denominated in LKR is 11.8%.

10. Receivables

	2019	2018
Advances	10,811,342	6,126,614
Interest receivable	34,929,142	33,541,179
Receivable from related party	-	743,202
Other receivables	149,400	8,381,869
	45,889,884	48,792,864

11. Deposits and prepayments

	2019	2018
Deposits	-	2,152,750
Pre - Payments	14,262,994	12,655,141
	14,262,994	14,807,891

12. Grant Receivable / Payable

	2019	2018
World Vision International (GC Funding)		
Fund received from restricted sources	2,732,057,633	2,989,258,922
Less- Program expenses	(2,709,513,496)	(2,963,703,242)
Grant payable amount	22,544,137	25,555,680

This represents under expenses incurred over restricted sources, which is payable to World Vision International.

Unrestricted funds

	2019	2018
Balance at beginning of the year	573,714,814	506,715,955
Unrestricted surplus in operating activities	147,512,819	87,792,011
Unrestricted surplus/(Deficit) in Other comprehensive income (Note 17)	21,734,402	(7,633,573)
Transfer (to) / from restricted fund	(1,635,938)	2,856,611
Transfers to designated fund	-	(16,016,190)
Balance at end of the year	741,326,097	573,714,814

Restricted funds

	2019	2018
Balance at beginning of the year	135,258,363	199,338,731
Funds received / receivable during the year/ good in kind	3,219,269,677	3,231,021,003
Transfer to statement of comprehensive income	(3,228,716,823)	(3,292,244,760)
Transfer (to) / from unrestricted fund	1,635,938	(2,856,611)
Balance at end of the year	127,447,156	135,258,363

Designated funds

	2019	2018
Balance as at beginning of year	37,218,224	21,202,034
Additional Funds received during the year transferred from unrestricted funds	-	16,016,190
Balance as at year end	37,218,224	37,218,224
Designated for		
Building maintenance	37,218,224	37,218,224
Balance at end of the year	37,218,224	37,218,224

16.

	Project	Opening	Fund Received	Project	Transfer	
Name of Donor Organisation	Description	Balance	During the Year	Expenses	(to)/from Unrestricted	Closing Balance
World Vision International (GC Funding)	Multiple Projects	1	2,706,501,953	2,692,186,688	8,228,872	22,544,137
DIRECT FUNDING						
Direct Funding World Vision Germany	Multiple Projects	61,831,480	245,926,766	290,126,967		17,631,279
Direct Funding World Vision Korea	Multiple Projects	8,503,861	19,384,047	41,344,159		(13,456,251)
LOCAL FUNDING						
Communities Contribution	Multiple Area Program	16,313,927	10,426,859	11,594,698	217,115	15,363,203
Brendix & John Keels etc (Pool Funding)	Green Parch in Vaharei	1	118,000	82,661	1	35,339
Child Fund	Nutrition Capacity Building	1	336,000	1	1	336,000
European Union	EU Housing	000'09	77,046,601	89,643,274	(7,122,737)	(19,659,410)
Federation of Handicap International	Start Fund Cash based	1,486,043	1	2,025,904	1	(539,861)
Finland Embassy	Local Ecosystem development	223,560	I	I	1	223,560
Globalgiving Foundation inc	Multiple Projects	1,564,217	499,266	2,242,519	33,411	(145,625)
HSBC-UK/Sri Lanka	Giguraella WASH project	18,547,809	65,633,685	65,885,054	1	18,296,440
John Keels Foundation	Deep Level Assessment - Nithulemada - JKF	429,013	6,277,545	1,224,434	ı	5,482,124
Karagala Suhada Praja Jala Samithiya	GIK ECCD and WASH project	1	800,000	1	1	800,000
Kohuwala Praja water Society	GIK ECCD and WASH project.	619,574		1	1	619,574
KRP Pradeshiya Sabha	Koralaipattu Area Progam	162,909	1	218,473	55,564	1
Local Comunities-Benificitries	Easter Sunday Attack Response	1	3,166,466	2,009,450	1	1,157,016
Local Comunities-Benificitries	DELFT ISLAND PROJECT	1	7,794,230	214,277	1	7,579,953
MJF Charitable Foundation	Community awareness and maximise the use o	1	260,000	171,812	1	388,188
Nildiyawara community base organization	Bibile AP WASH & Healthy Environment		900,000	56,868	1	543,132

World Vision Lanka (Guarantee) Limited Notes to the Financial Statements

	Project	Opening	Fund Received	Project	Transfer	
Name of Donor Organisation	Description	Balance	During the Year	Expenses	(to)/from Unrestricted	Closing Balance
Noeline Lelwela	Providing Shelter for Most Vulnerable Chil	1	300,000	362,545	62,545	(0)
Nuwara Eliaya Communities and Plantations Companies	S Nuwara eliaya AP	1	7,057,142	1,409,939	ı	5,647,203
Oru Paanai UK	Mulative - ARP	123,426	1	1	1	123,426
Oxfam UK	Start - Northern Drought Response - 2019	1	21,273,313	4,937,513	1	16,335,800
Presidential Fund (Sri Lanka)	Building evidence and Capacity	1,509,000	1	1	1	1,509,000
Principal Metho. Col	Provision of Water Connection for HH-Neluw	1	000'06	1	1	000'06
Ford Foundation	Rain Water harvesting in Welikanda	1,512,844	1	719,859	1	792,985
Rotary Club	Pre-School Nutrition Program— Ja Ela	1	243,750	172,357	1	71,393
Save The Children	Develop National Action Plan to tackle onl	1	9,523,911	882,146	1	8,641,765
Tamil Cristian Church of Victoria	Medical Support for Removal of shrapnel	244,900	1	1	1	244,900
The English Cake Company	Support Children in Prison	1	40,000	689,101	689,19	(0)
UN Global Compact	Thaldena Water Project	1,644,406	1	1	1	1,644,406
UNICEF	Disaster Risk Reduction project - UNICEF	1	1,96,1971	93,270	1	1,868,701
UNOPS	Scaling Up Nutrition Pooled Fund	47,660	13,018,202	9,491,999	1	3,573,863
Wold Vision Lanaka Staff Contribution	We Care Project	2,226,331	85,200.00		1	2,311,531
World Vision Lanka Disaster Mgt Project	World Vision Lanka Disaster Mgt Project		10,685,986	2,383,052		8,302,934
Others - Partner Contribution	Mini Projects	18,207,403	5,221,593	4,438,025	99,479	19,090,450
NON CASH BENEFITS						
Goods in Kind	Distribution Activities	1	4,697,193	4,697,193		1
Total		135,258,363	3,219,269,677	3,228,716,823	1,635,938	127,447,156

17. Defined benefit obligations

	2019	2018
Defined Benefit Obligation (Note 17.1)	240,898,447	254,110,441
	240,898,447	254,110,441

17. Defined benefit obligations

	2019	2018
Balance at beginning of the year	254,110,441	235,702,769
Current Service Cost	20,939,820	23,256,900
Interest Cost	18,202,749	19,648,633
Losses/(gains) due to change in gratuity assumptions	(21,734,402)	(7,629,864)
Payment made during the year	(30,620,161)	(16,867,997)
Balance at the end of the year	240,898,447	254,110,441

This obligation which is externally funded is based on the formula method prescribed by Institute of Chartered Accountants of Sri Lanka, specified in Sri Lanka Financial Reporting Standards No.19 "Employee Benefits". The principal assumptions used for this purpose are as follows:

	2019	2018
Discount rate per annum	8.19%	9.00%
Annual salary increment rate	7.00%	8.75%
Retirement age recruited before 4th May 2017	57 years	57 years
Retirement age recruited after 4th May 2017	55 years	55 years

18. Payables and Provisions

	2019	2018
Accrued expenses	267,647,475	394,029,220
Retention (a)	23,721,713	18,222,990
Loyalty provision	50,661,020	36,623,124
Fund Received in Advance (EU Homes)	28,502,575	-
Expatriate Contribution Payable	877,003	-
	371,409,785	448,875,334

(a) Retention represents 5% on contract value in respect of all the constructions completed and held for a period of 6 months subsequent to completion.

19. Income Tax

19.1 Current Income Tax

	2010	2212
	2019	2018
Current Income Tax Charge	1,642,658	1,055,340
Income tax (over)/under provided for the year	(389,670)	-
Income Tax Expense Reported in the Income Statement	1,252,988	1,055,340

Income Tax Payable on Grant Received

	2019	2018
Grants and Donation Received	3,214,572,485	3,342,227,093
Funds eligible for tax remission under section 102(3) of the Inland Revenue Act, No 10 of 2006	(3,019,018,027)	(3,216,591,368)
	195,554,458	125,635,725
Deemed Profit - 3% of Grant and Donation Received	5,866,634	3,769,072
Tax @ 28% on Deemed Profit	1,642,658	1,055,340

19.2 Income tax payable

	2019	2018
At beginning of year	28,923,663	29,347,854
Income Tax charge for the year	1,642,658	1,055,340
Income tax (over)/under provided in prior years	(389,670)	(813,861)
Income tax paid	(665,670)	(665,670)
At end of year	29,510,981	28,923,663

20. Cash and Cash Equivalents in the Cash Flow Statement

Components of Cash and Cash Equivalents

20.1 Favorable Cash & Cash Equivalents Balance

	2019	2018
Balance at Bank	182,378,433	132,402,935
Short Term Deposits	927,000,000	915,666,559
Cash in Hand	550,605	185,504
	1,109,929,038	1,048,254,998

20.2 Unfavorable Cash & Cash Equivalents Balance

	2019	2018
Bank Overdraft	(169,404,893)	(153,924,605)
	940,524,145	894,330,393

21. Contingent Liabilities

The Company had applied for remission of NGO tax from the Commissioner General of Inland Revenue under Section 102(3) of the Inland Revenue Act, No. 10 of 2006 (subsequently amended by Amendment Act, No. 10 of 2007) and under new Inland Revenue Act No. 24 of 2017 on basis that the operational activities engaged in are in relation to:

- a) rehabilitation and the provision of infrastructure facilities and livelihood support to displaced persons in any area identified by the Government for the purposes of such rehabilitation and provision; or
- b) any other activity approved by the Minister as being of humanitarian in nature, taking into consideration the nature and gravity of any disaster and the magnitude of relief required to be provided,

In the event the remission granted by the Inland Revenue Department is less than the remission estimated and applied for in respect of the year of assessment, an additional tax liability would arise to the Company. This value is provided under Note 19.2

22. Commitments

Capital commitments

There were no material capital commitments outstanding at the balance sheet date.

Financial commitments

There were no material financial commitments outstanding at the balance sheet date.

23. Related Party Disclosures

23.1 Transactions with Key Management Personnel of the Company

The company represents World Vision International locally, and receives funding from World Vision International and its offices in various countries. The directors of the company during the financial year were;

Dr. Dhanan Senathirajah

Mr. Chandimal Mendis

Ms. Felicia Adhihetty

Brigadier Rizvy Zacky

Ms. Anusha Alles

Mr. Romesh Moraes

Ms. Ariaranee Gnanathasan

Mr. Rajan Asirwathan

Mr. David Purnell Appointed on 01 October 2018 and Resigned 30

September 2019

Mr. Roshan Rajadurai Appointed on 29 November 2018
Mr. Chandula Abeywickrema Appointed on 26 March 2019

The directors Dr. Dhanan Senathirajah and Ms. Felicia Adhihetty are also directors of Vision Fund Lanka Limited. The directors were not directly or indirectly involved in any contracts with the Company during the year ended 30 September 2019. The balances arising from transactions with Vision Fund Lanka Limited are as follows:

a) Purchase of services

Nature of transactions	Amount paid/ (received)	
	2019	2018
Partner Contribution for Economic sector activities (through Vision Fund International)	2,327,654	72,420,504
GC Email System fee reimbursement	(24,556)	(743,202)

b) Outstanding balances arising from transactions with related parties.

	2019	2018
Amount due (to) / from World Vision International as at 30 September (Note 12)	(22,544,137)	(25,555,680)
Amount due (to) / from World Vision Germany - Balance as at 30 September	(17,631,279)	(61,831,480)
Amount due (to) / from World Vision Korea - Balance as at 30 September	13,456,251	(8,503,861)
Amount due (to) / from Vision Fund Lanka Ltd - Balance as at 30 September	24,556	743,202

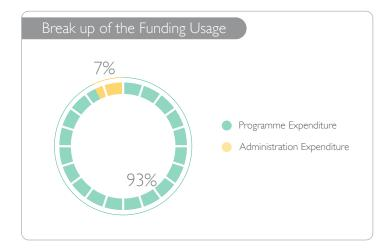
c) Key management compensation

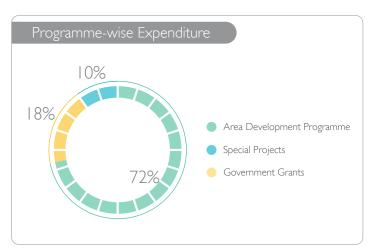
		2019	2018
Short term employee benefits	National Director	13,452,566	13,083,840

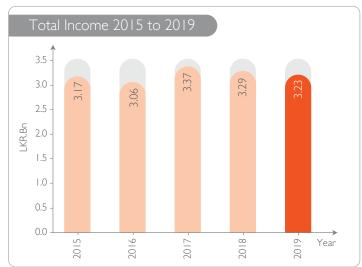
24. Events Occurring After the Reporting Date

There have been no material events occurring after the reported date that require adjustments to or disclosure in the Financial Statements.

Financial Highlights

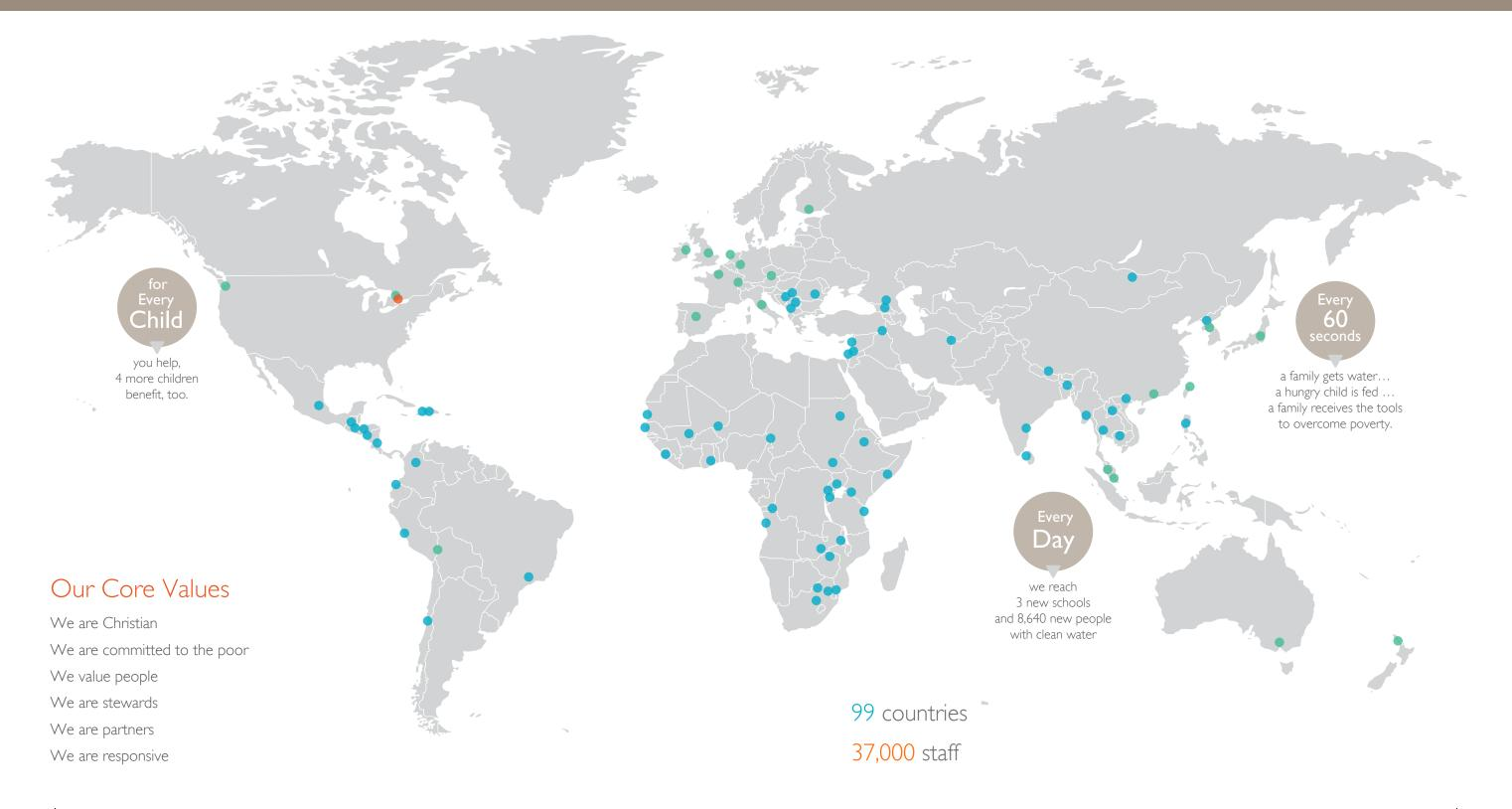








OUR GLOBAL PRESENCE



CORPORATE INFORMATION

Name of the Company:

World Vision Lanka (Gte) Limited

Funding Partners

Seylan Bank

National Development Bank

Legal Form:

1. Incorporated as a Company limited by guarantee under the Companies Act No: 07 of 2007

Registration No: GA 16.

World Vision Australia

World Vision Canada

World Vision Germany

World Vision Hong Kong

World Vision Japan

World Vision Korea

World Vision Malaysia

World Vision Singapore

World Vision Taiwan

World Vision UK

World Vision US

Department of Foreign Affairs and Trade

(DFAT) Australia

European Union (EU)

The German Federal Ministry

for Economic Cooperation and

Development (BMZ)

Corporate Partners

Ford Global Giving

HSBC (EDPL and Local)

MAS Active Trading Pvt. Ltd

Mast Cares Brandix Lanka John Keells Foundation.

Korea International Cooperation Agency

(KOICA)

2. Registered as a Voluntary Social Services/ Non-Governmental Organization under Voluntary Social Services Organizations

> Act No: 31 of 1980 Registration No: FL 46901.

Registered Address

619/8 Dr Danister De Silva Mawatha. Colombo 9.

Tel: 94 (11) 269 1233 Fax: 94 (11) 269 7577

Web: www.worldvision.lk FB: www.facebook.com/WVLanka

Auditors

Ernst & Young 201, De Saram Place, Colombo 10.

Company Secretary Corporate Management Services (Pte) Ltd 6th floor, Vision House, Galle Road. Colombo 4

Multilateral Partners:

UN Global Compact (UNGC)

UNICEF

Rotary Club

Oxfam

Save the Children international

Bankers

Standard Chartered Bank People's Bank



World Vision Lanka

619/8, Dr. Danister De Silva Mawatha, Colombo 09, Sri Lanka.

Phone: 94-11-2691233 | Fax: 94-11-2697577 www.worldvision.lk